

218 4TH STREET, WEST SACRAMENTO, CALIFORNIA 95605

218 4TH STREET

VICINITY MAP












218 4TH STREET ELEVATION VIEW

CODE COMPLIANCE PER 2016 CBC					ALLOWABLE BUILDING AREA					
	CALGREEN COMPLIANCE LEVEL	CONSTRUCTIO N TYPE	OCCUPANCY GROUP	SPRINKLER	ONE FLOOR (CBC TABLE 506.2 & CBC SEC. 406.3)	FRONTAGE INCREASE (CBC 506.3)	MAX. AREA PER FLOOR (CBC 506.4.1)	MAX. ALLOWABLE BUILDING HT. (CBC 504.3 & CBC SEC. 406.3)	MAX. ALLOWABLE NO. STORIES (CBC 504.4 & CBC SEC 406.3)	TOTAL MAX BUILDING AREA
RESIDENTIAL	MANDATORY	VB	R-2	NFPA 13R*	21,000	NOT TAKEN	21,000	60	3	63,000
	MANDATORY	VB	U	NFPA 13R*	16,500	NOT TAKEN	16,500	60	2	33,000

BUILDING CODE SUMMARY









CONTEXTUAL PHOTOS

1

CODE NARRATIVE - CONSTRUCTION TYPE & FIRE RATINGS

BUILDING TYPE VB (NON-RATED) CONSTRUCTION. 1. EXTERIOR WALLS: NON-FIRE RATED

BUILDING SUMMARY

2. EXTERIOR OPENINGS: NON-FIRE RATED 3. ROOF / CEILING ASSEMBLY: NON-FIRE RATED WITH PARAPET

4. FLOOR / CEILING ASSEMBLIES INSIDE DWELLING UNITS: NON-FIRE FIRE RATED. STC IS NOT REQUIRED 6. PARTY WALLS: ONE-HOUR FIRE RATED, EXTEND TO TOP OF PARAPET 30" ABOVE ROOF. MIN. 50 STC

	UNIT TYPE	GARAGE	1ST FLOOR	2ND FLOOR	3RD FLOOR	TOTAL LIVING	BALCONY	ROOF	TOTAL
BUILDING 1								DECK	
UNIT 1	B.1	399	74	710	668	1,452	240	621	2,091
UNIT 1 - STUDIO	B.1-ACCESSIBLE STUDIO	NA	417	NA	NA NA	417	NA NA	NA NA	417
UNIT 2	A A	396	241	629	660	1,530	62	590	2,578
UNIT 3	A	404	241	629	660	1,530	62	590	1,996
UNIT 4	А	404	241	629	660	1,530	62	590	1,996
UNIT 5	А	404	241	629	660	1,530	62	590	1,996
UNIT 6	A	404	241	629	660	1,530	62	590	1,996
UNIT 7	С	359	282	629	662	1,573	62	590	1,994
	8 UNITS	2,770	1,978	4,484	4,630	11,092	612	4,161	15,064
BUILDING 2									*
UNIT 8	B.1	399	74	710	668	1,452	240	621	2,091
UNIT 8 - STUDIO	B-STUDIO	NA	417	NA	NA	417	NA	NA	417
UNIT 9	A.1	404	241	629	660	1,530	62	590	1,996
UNIT 10	Α	404	241	629	660	1,530	62	590	1,996
UNIT 11	A.1	404	241	629	660	1,530	62	590	1,996
UNIT 12	A.1-ACCESSIBLE	404	241	629	660	1,530	62	590	1,996
UNIT 13	A.1	404	241	629	660	1,530	62	590	1,996
UNIT 14	C.1	363	282	629	662	1,573	62	590	1,998
	8 UNITS	2,782	1,978	4,484	4,630	11,092	612	4,161	14,486
BUILDING 3									
UNIT 15	B.1	399	74	710	668	1,452	246	621	2,097
UNIT 15 - STUDIO	B-STUDIO	NA	417	NA	NA	417	NA	NA	417
UNIT 16	Α	404	241	629	660	1,530	62	590	1,996
UNIT 17	A.1	404	241	629	660	1,530	62	590	1,996
UNIT 18	А	404	241	629	660	1,530	62	590	1,996
UNIT 19	A.1-ACCESSIBLE	404	241	629	660	1,530	62	590	1,996
UNIT 20	А	404	241	629	660	1,530	62	590	1,996
UNIT 21	C.1	363	282	629	662	1,573	62	590	1,998
	8 UNITS	2,782	1,978	4,484	4,630	11,092	618	4,161	14,492
BUILDING 4									
UNIT 22	D	263	288	611	573	1,472	NA	NA	1,735
UNIT 23	D	263	288	611	573	1,472	NA	NA	1,735
	2 UNITS	526	576	1,222	1,146	2,944			3,470
BUILDING 5				·					-
UNIT 24	D	263	288	611	573	1,472	NA	NA	1,735
UNIT 25	D	263	288	611	573	1,472	NA	NA	1,735
	2 UNITS	526	576	1,222	1,146	2,944		<u> </u>	3,470

BUILDING SUMMARY

Next Generation Capital

218 4th Street

West Sacramento, California



PROJECT SUMMARY

28 CONDOMINIUMS DESCRIPTION **ADDRESS** 218 4TH STREET WEST SACRAMENTO, CA 95605 CITY OF WEST SACRAMENTO COUNTY YOLO COUNTY CITY OF WEST SACRAMENTO JURISDICTION

ASSESSORS PARCEL NUMBER 010-495-010, 010-495-011, 010-495-012 AND 010-495-013 NFPA 13R SPRINKLER CONSTRUCTION TYPE V-B

OCCUPANCY GROUP R2 / U PARKING PROVIDED 1 SPACES PER UNIT

PROJECT DIRECTORY

DEVELOPER 218 4TH STREET WEST SAC, LLC

ATTENTION: DONNIE HANLY
11211 GOLD COUNTRY BLVD., SUITE #103 GOLD RIVER, CA 95670

EMAIL: phil@kuchman.com

PHONE: (916) 606-7292 EMAIL: dhanly@nextgenerationcapital.us

ARCHITECT KUCHMAN ARCHITECTS PC ATTENTION: PHIL HARVEY 2203 13TH STREET SACRAMENTO, CA 95818 PHONE: (916) 447-3436 FAX: (916) 447-3466

TOM SMITH ASSOCIATES LANDSCAPE ATTENTION: TOM SMITH 6921 ROSEVILLE RD.

SACRAMENTO, CA 95842 PHONE: (916) 349-7376 EMAIL: tsassocla@yahoo.com CIVIL CARTWRIGHT ENGINEERING

> 4180 DOUGLAS BLVD., SUITE 200 GRANITE BAY, CA 95746 PHONE: (916) 978-4001 EMAIL: susand@cartwrightengineers.com

ATTENTION: SUSAN DAHL

SHEET INDEX

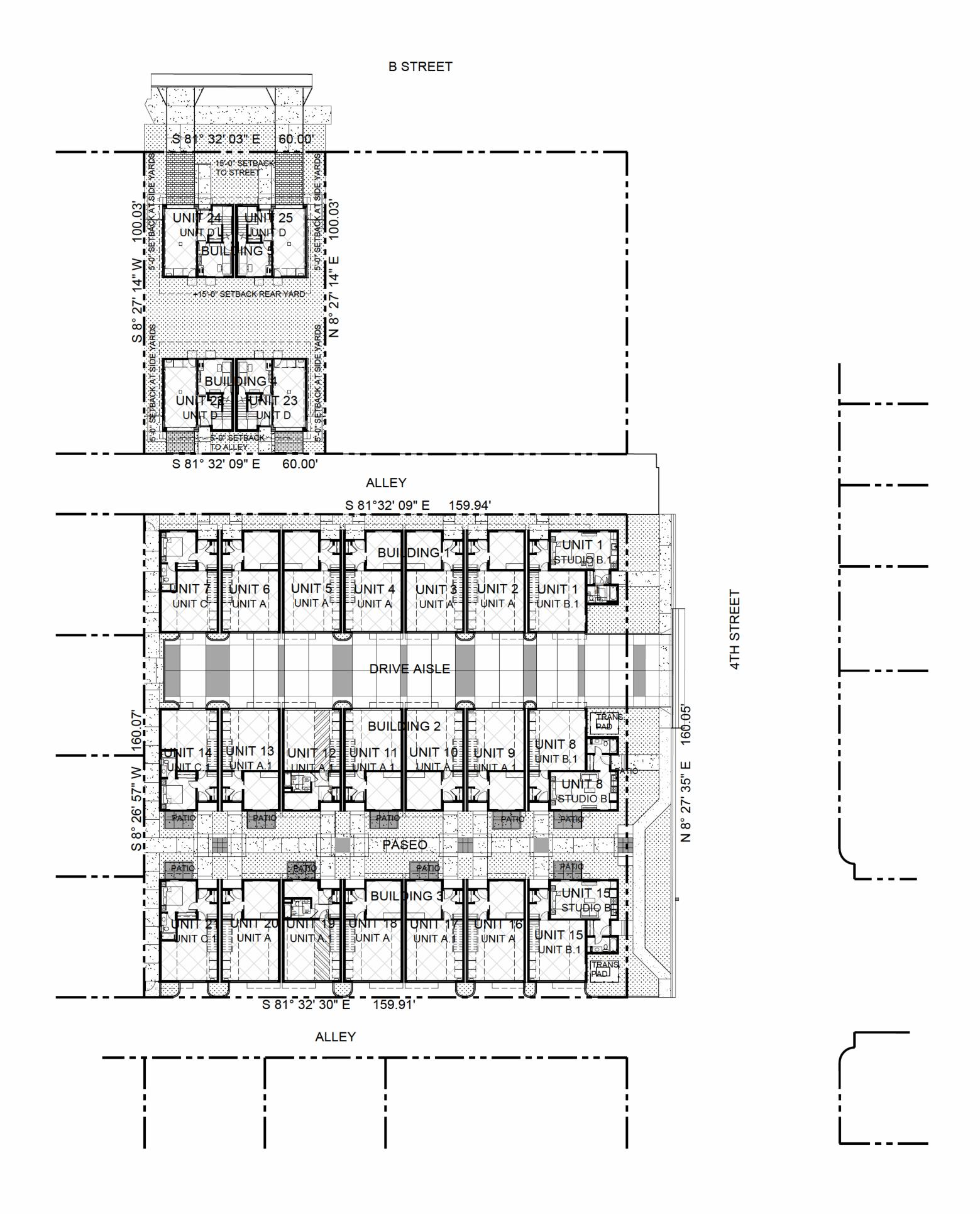
4/4/2019

A0.1	COVER SHEET, CONTEXTUAL MAP, PHOTOS
A1.1	SITE PLAN
A2.1	BUILDING 1 - 8 UNITS
A2.2	BUILDING 2 - 8 UNITS
A2.3	BUILDING 3 - 8 UNITS
A2.4	BUILDING 4 & 5 - 2 UNITS EACH (4 TOTAL)
A2.5	UNIT A, B, & C
A2.6	UNIT D
A2.7	UNIT A & STUDIO - ACCESSIBLE UNITS
A3.0	COLOR ELEVATION (NOT INCLUDED, SEPARATE SHEETS FOR PLANNING DIVISION USE)
A3.1	COLOR ELEVATION (NOT INCLUDED, SEPARATE SHEETS FOR PLANNING DIVISION USE)
A3.2	BUILDING 1 ELEVATIONS
A3.3	BUILDING 1 ELEVATIONS
A3.4	BUILDING 2 ELEVATIONS
A3.5	BUILDING 2 ELEVATIONS
A3.6	BUILDING 3 ELEVATIONS
A3.7	BUILDING 3 ELEVATIONS
A3.8	BUILDING 4 & 5 ELEVATIONS
L1	PRELIMINARY LANDSCAPE PLAN
L2	LANDSCAPE PICTURES



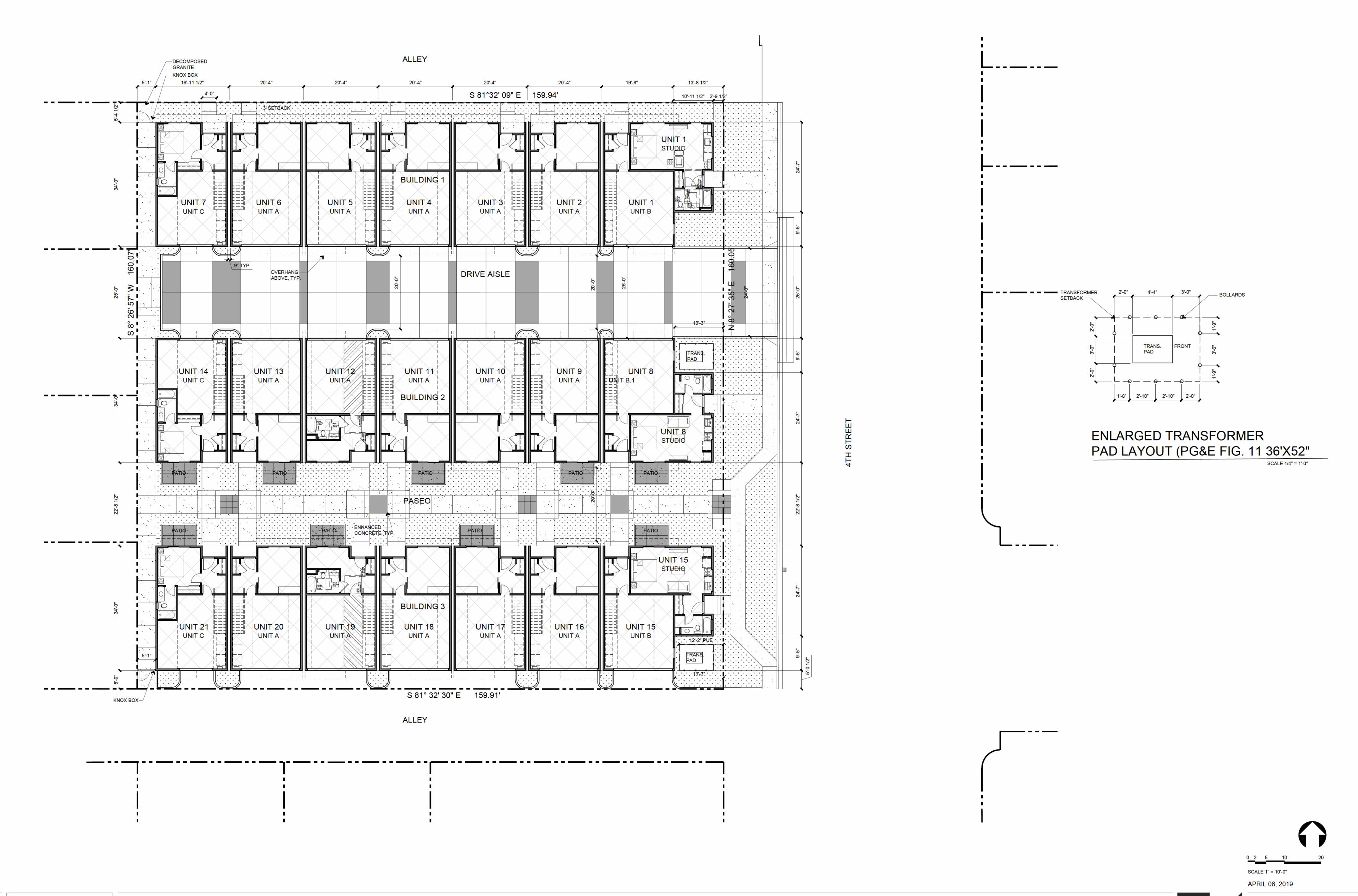
APRIL 08, 2019

A0.1





APRIL 08, 2019 Kuchman ARCHITECTS PC



Next Generation Capital

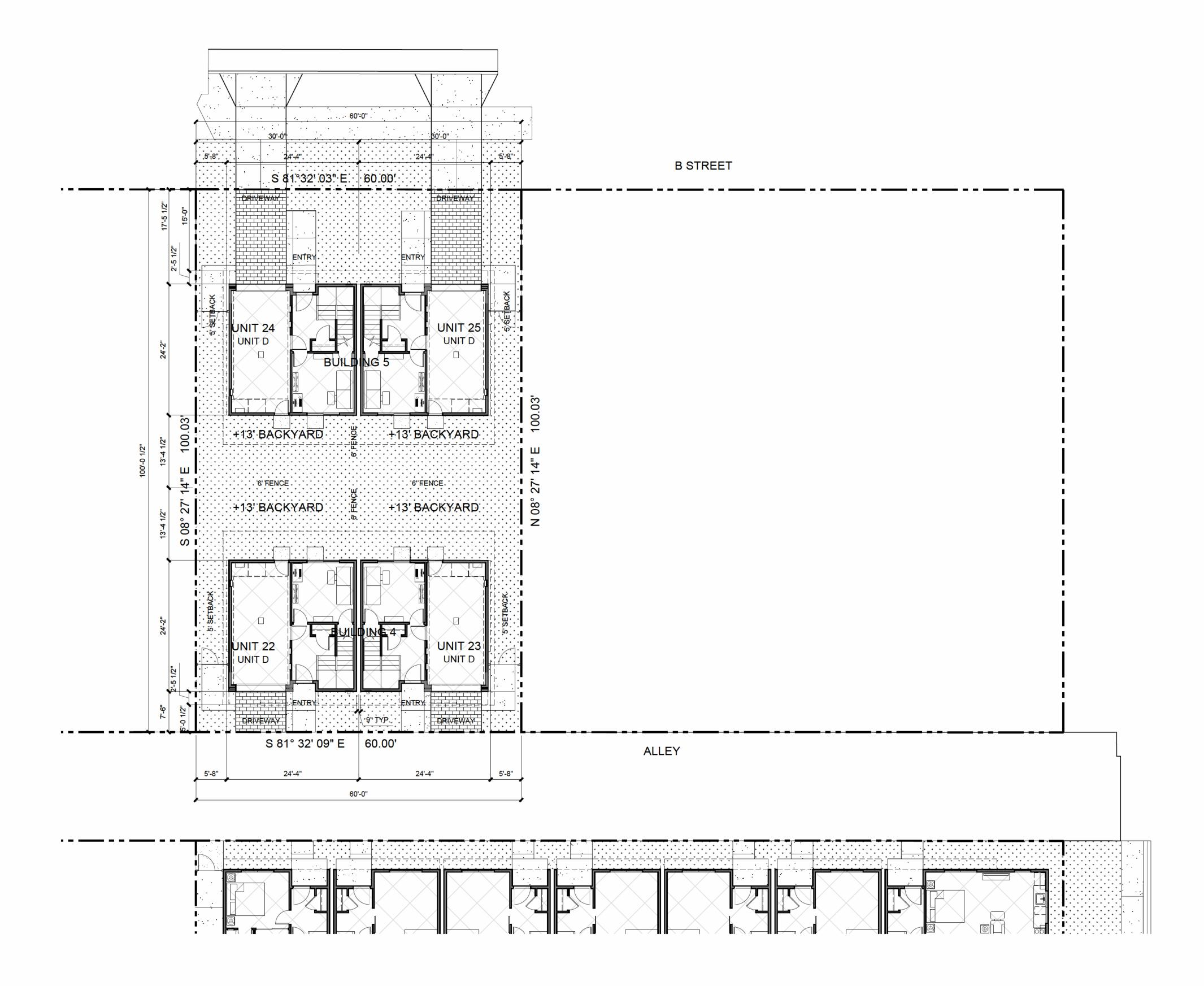
NGC 218 4th Street

SITE PLAN

A1.1

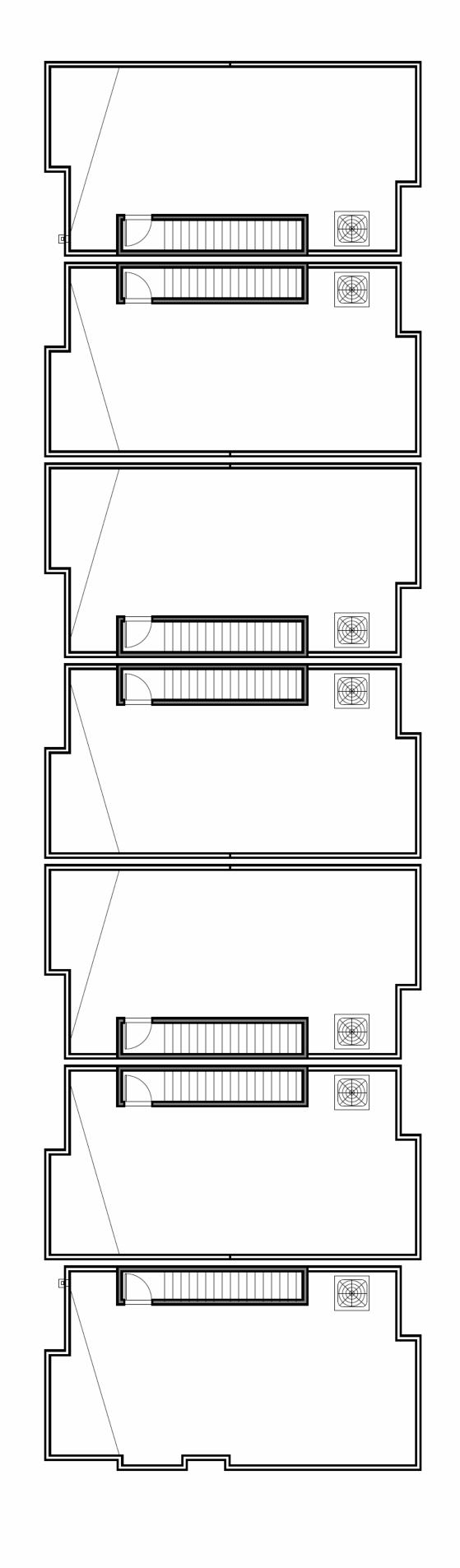
Kuchman ARCHITECTS PC

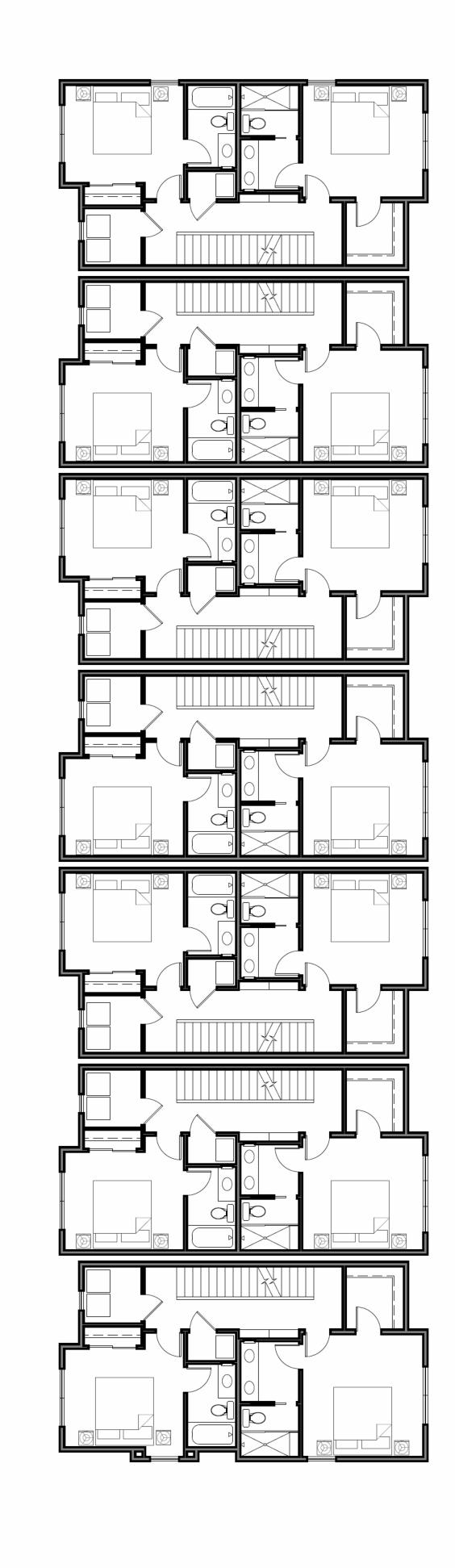
West Sacramento, California

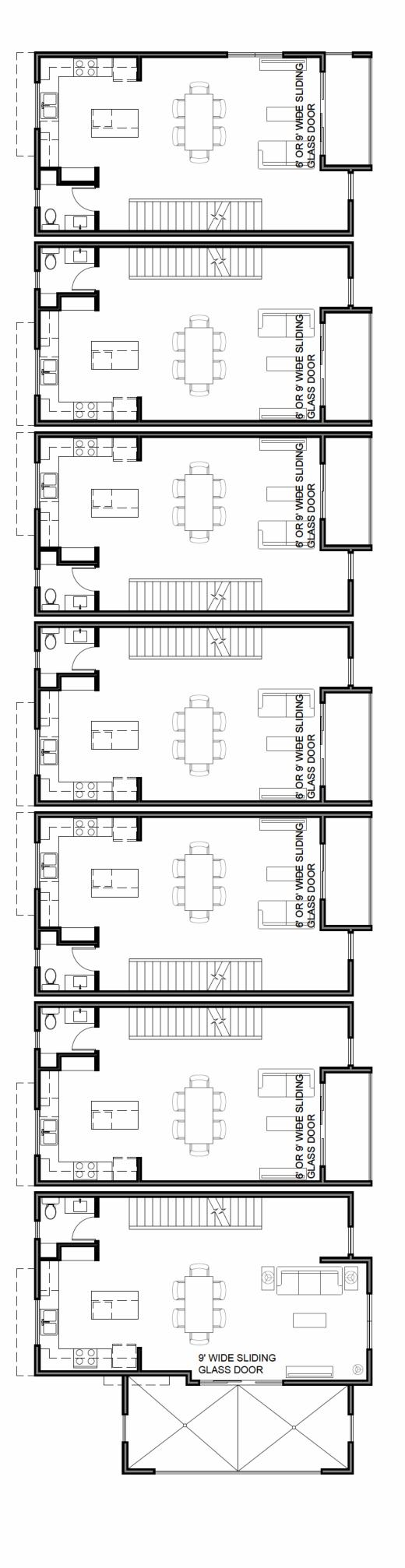


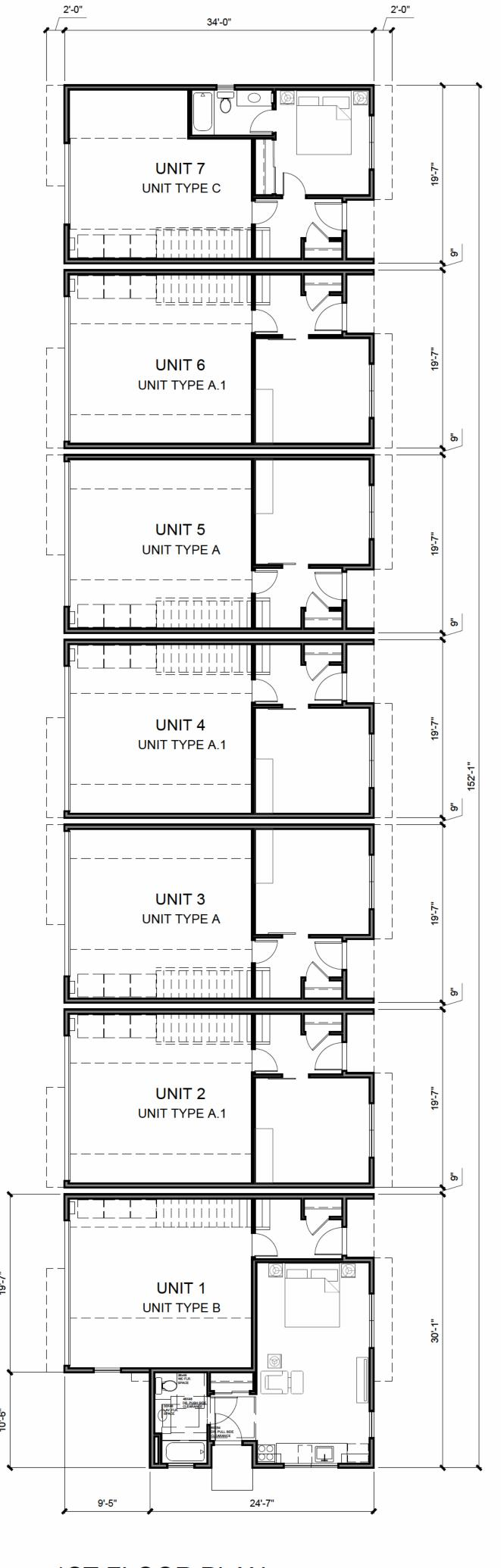


APRIL 08, 2019 Kuchman -









ROOF DECK PLAN

3RD FLOOR PLAN

2ND FLOOR PLAN

1ST FLOOR PLAN



NGC 218 4th Street

West Sacramento, California

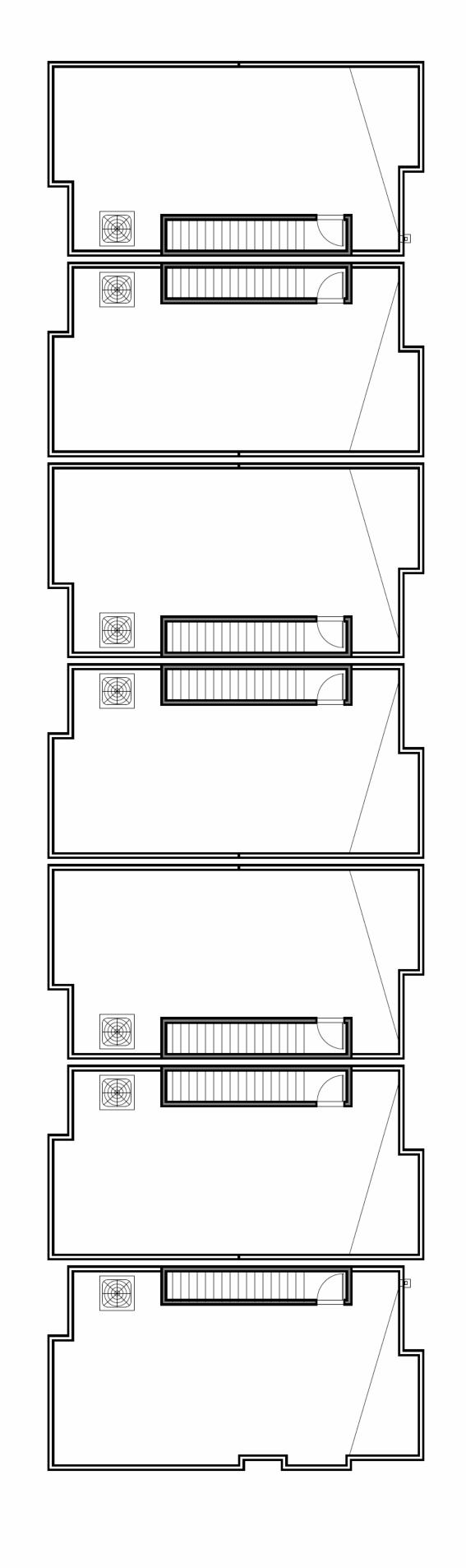


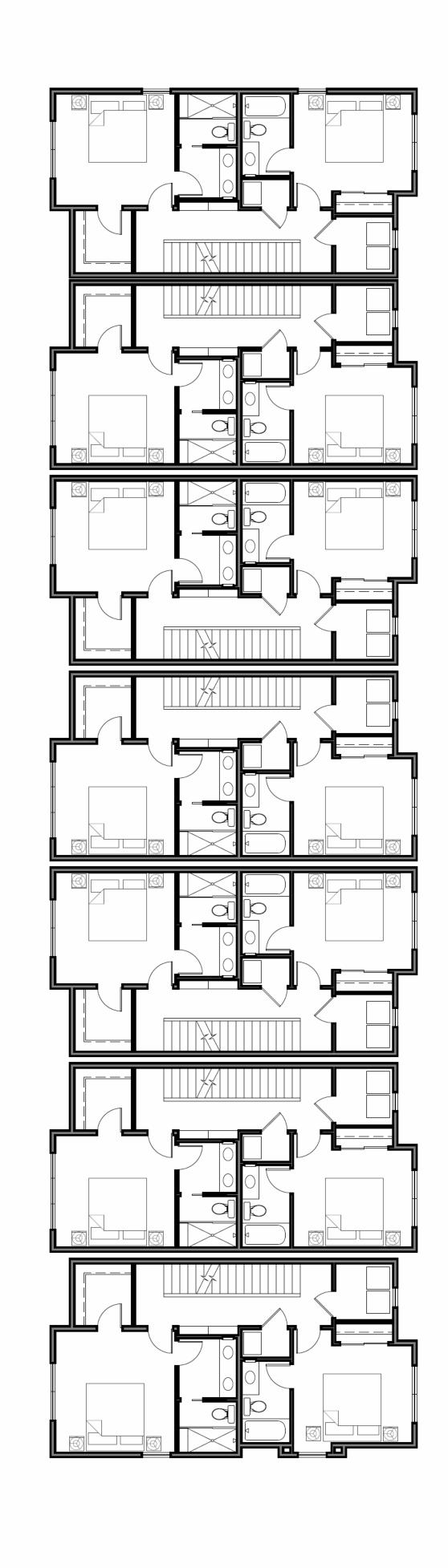
SCALE 1/8" = 1'-0"

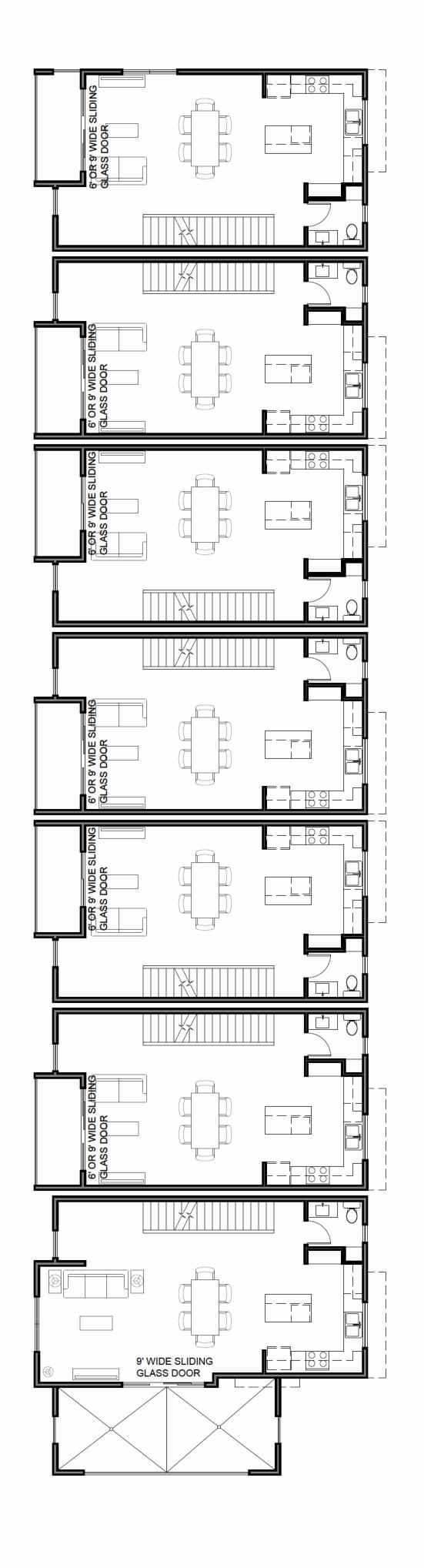
APRIL 08, 2019

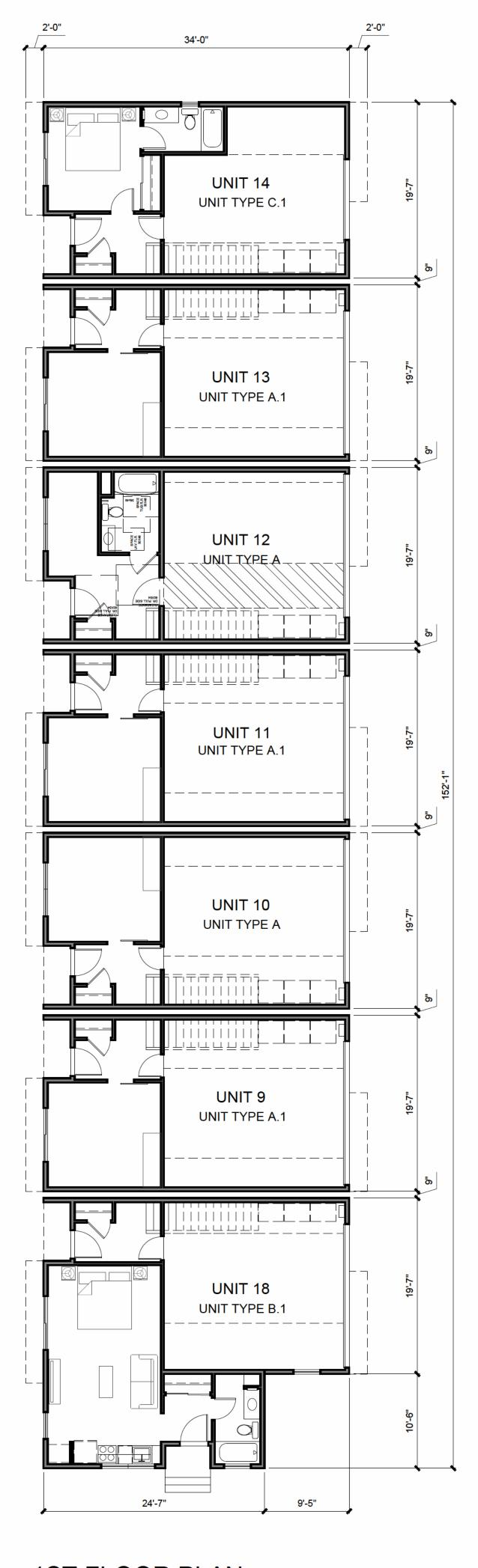
Kuchman ARCHITECTS PC

BUILDING 1 FLOOR PLANS









ROOF DECK PLAN

3RD FLOOR PLAN

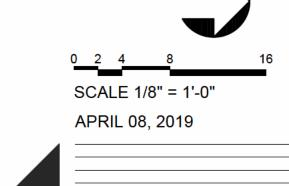
2ND FLOOR PLAN

1ST FLOOR PLAN

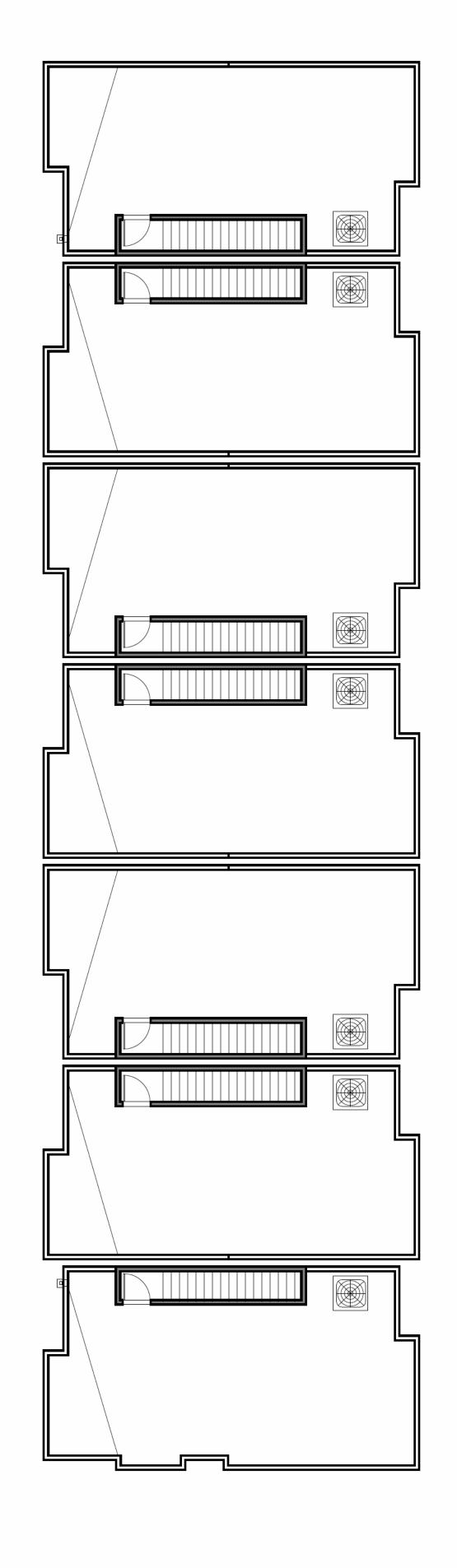


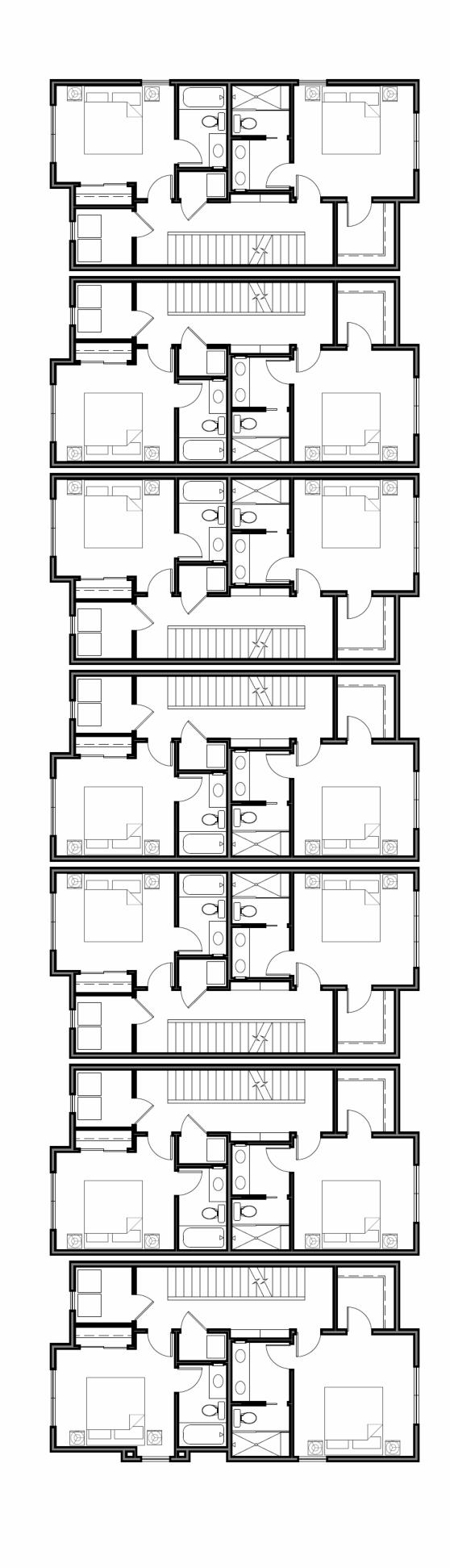
NGC 218 4th Street

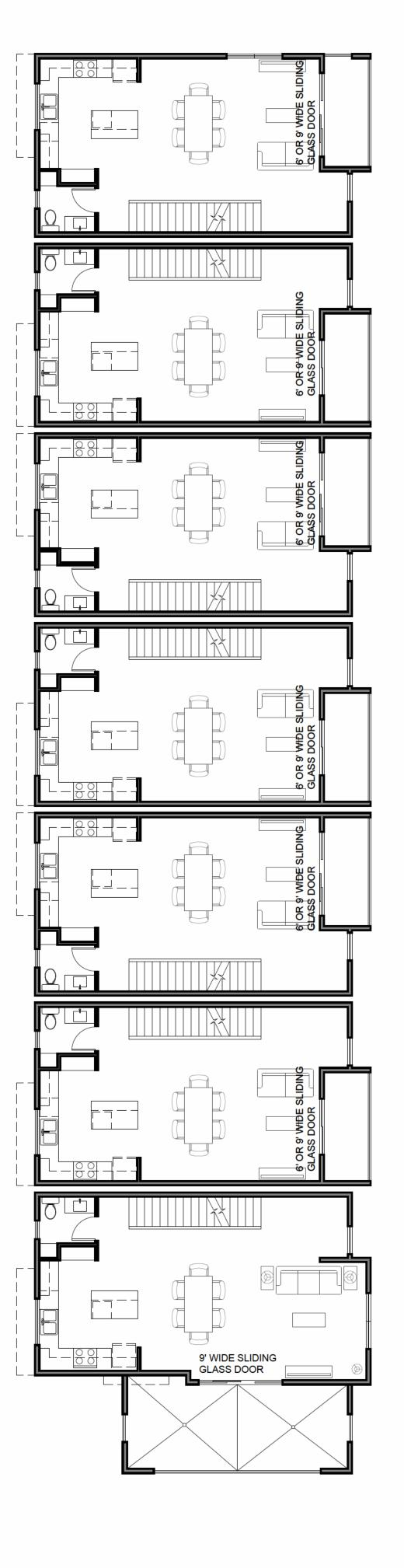
BUILDING 2 FLOOR PLANS West Sacramento, California

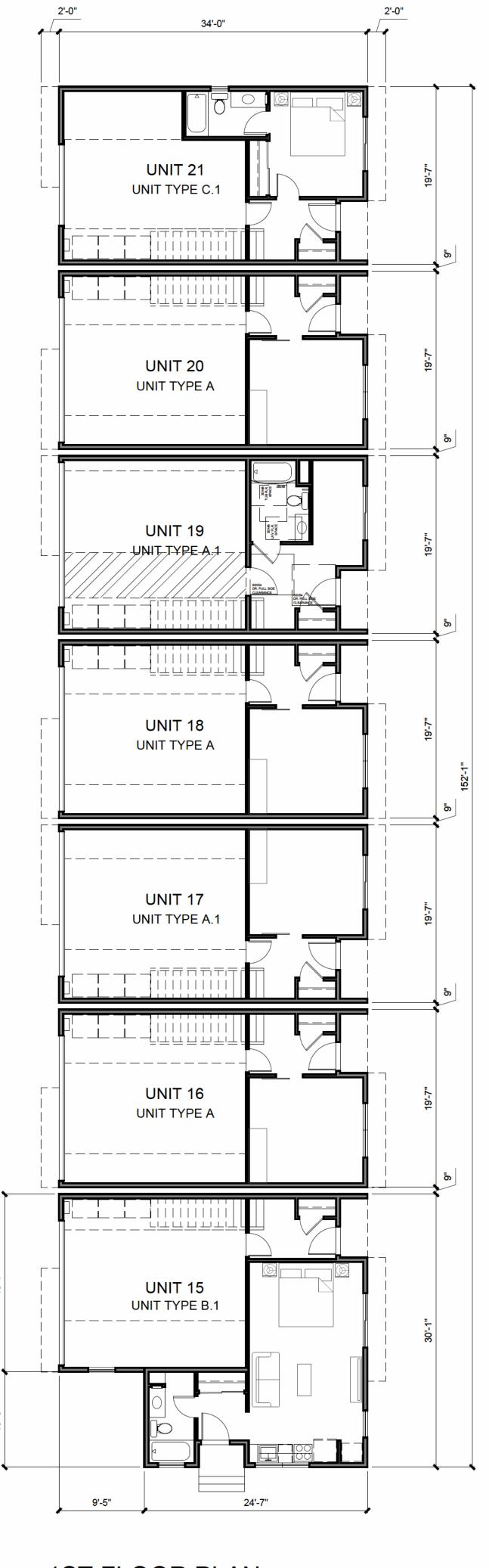


Kuchman ARCHITECTS PC









ROOF DECK PLAN

3RD FLOOR PLAN

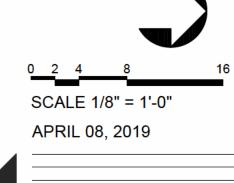
2ND FLOOR PLAN

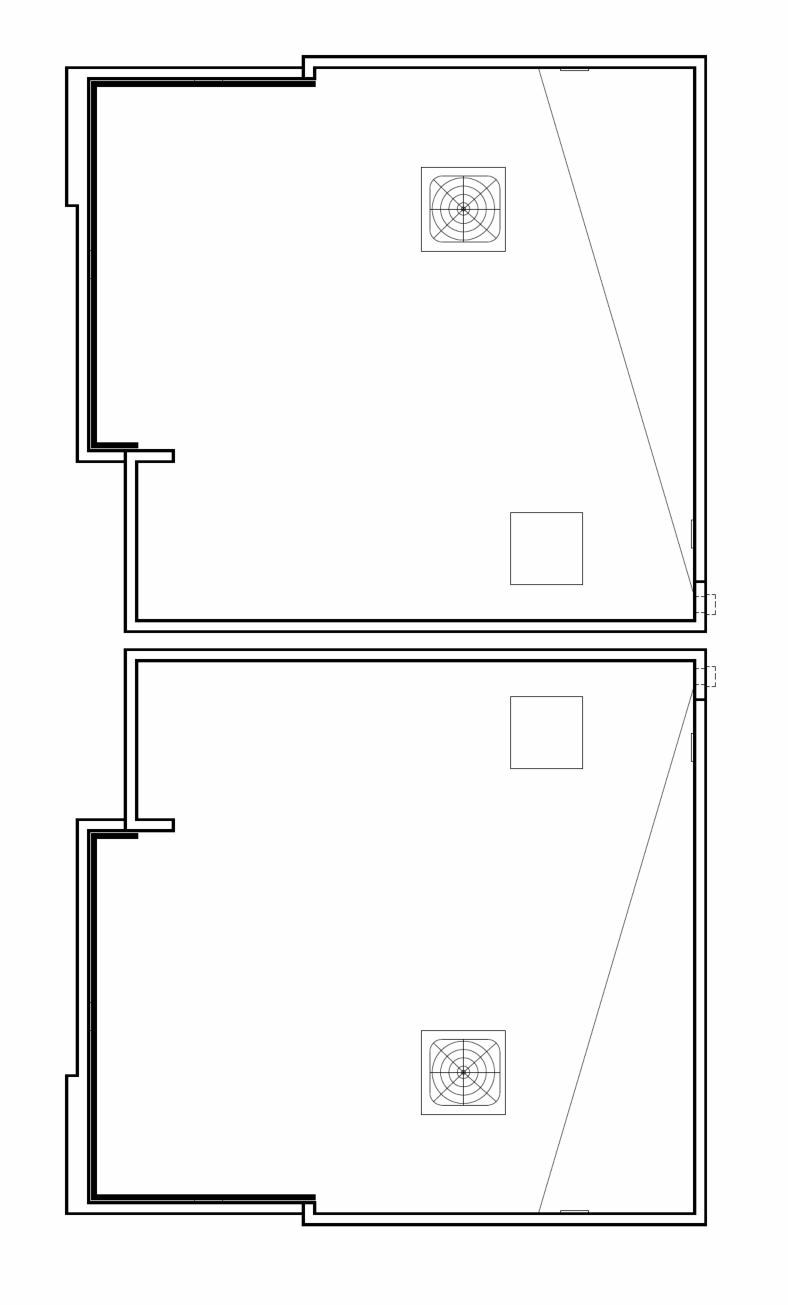
1ST FLOOR PLAN

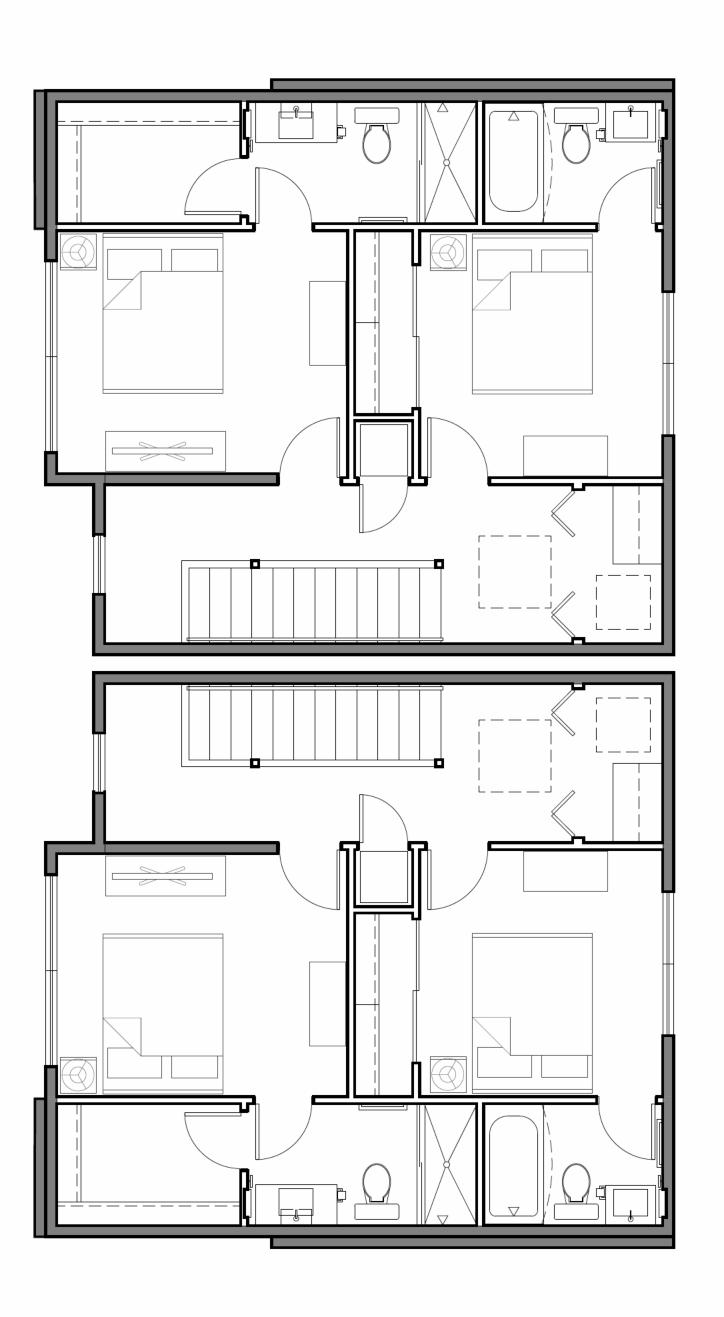


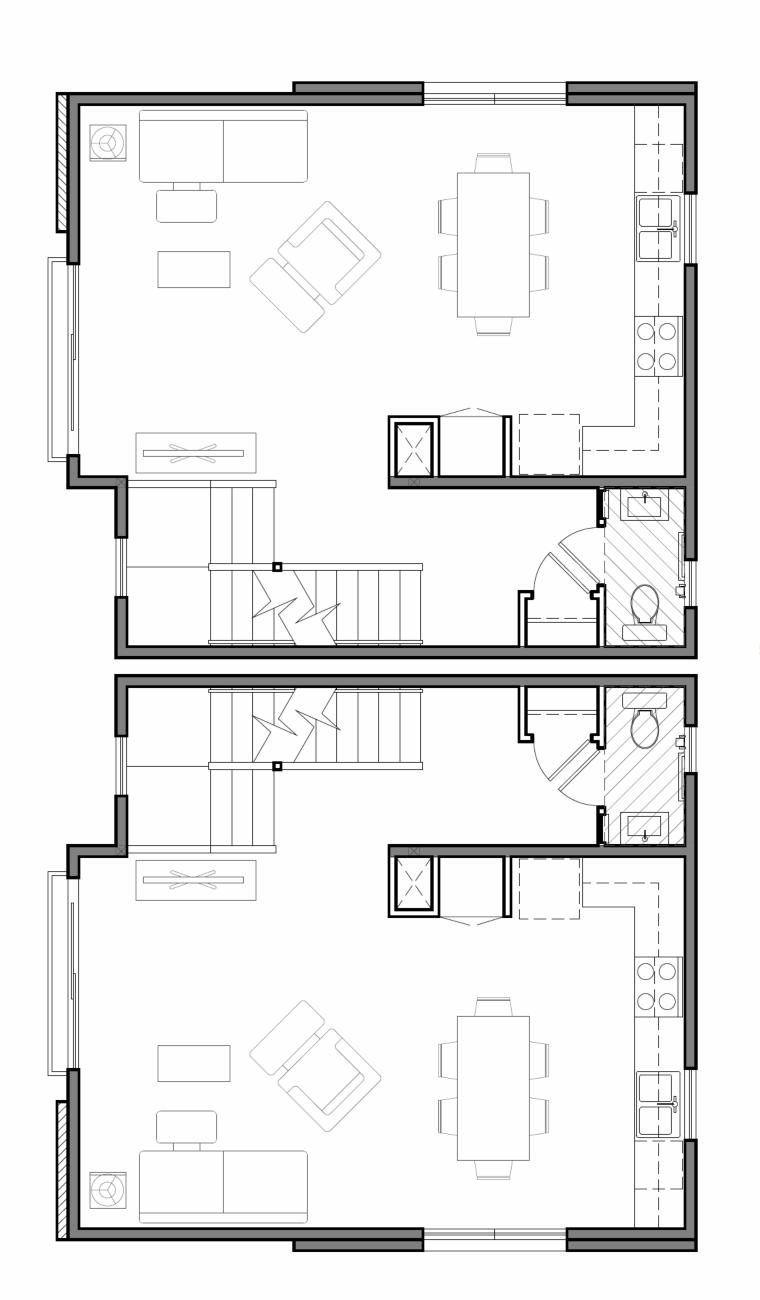
NGC 218 4th Street

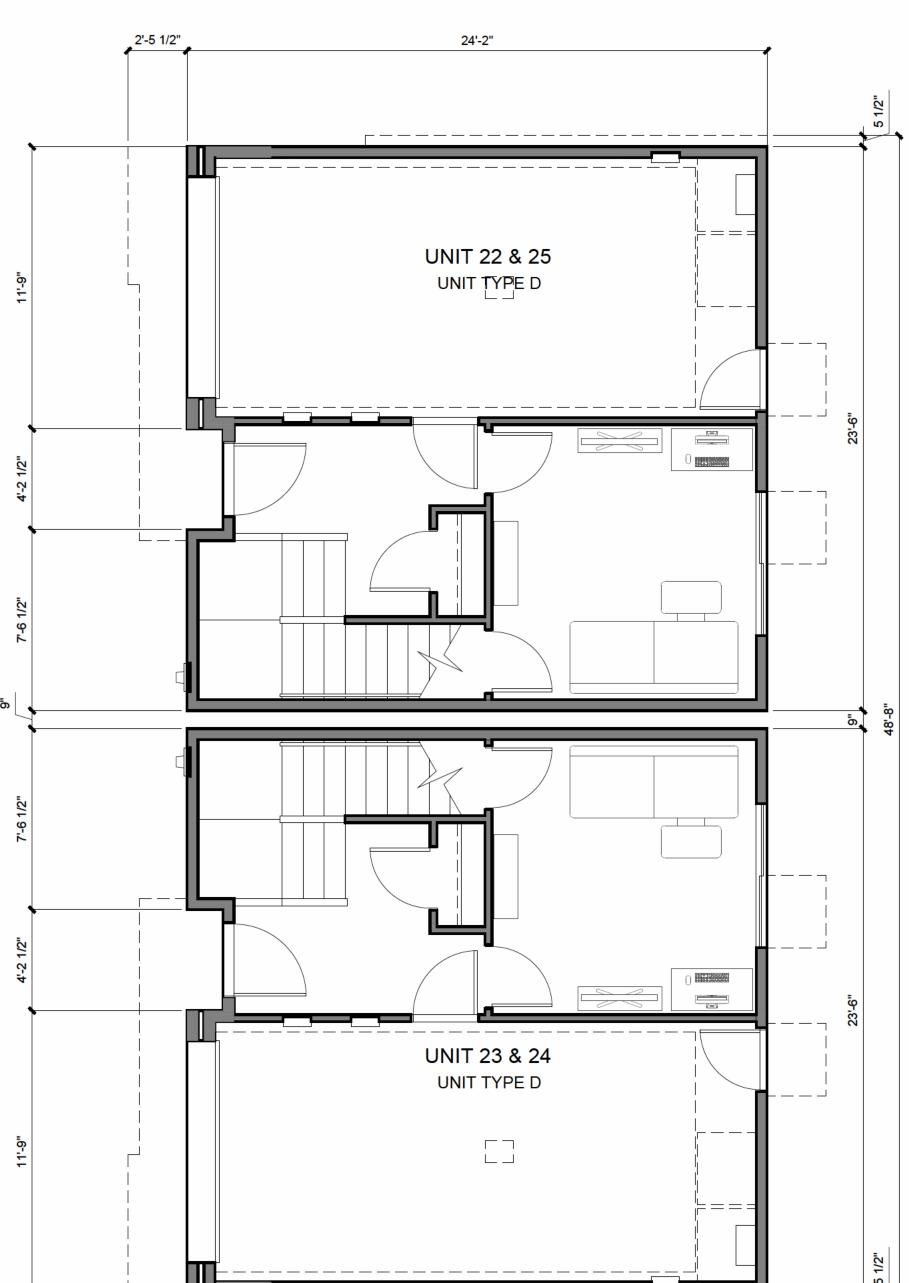
BUILDING 3 FLOOR PLANS West Sacramento, California











ROOF DECK PLAN 3RD FLOOR PLAN 2ND FLOOR PLAN 1ST FLOOR PLAN

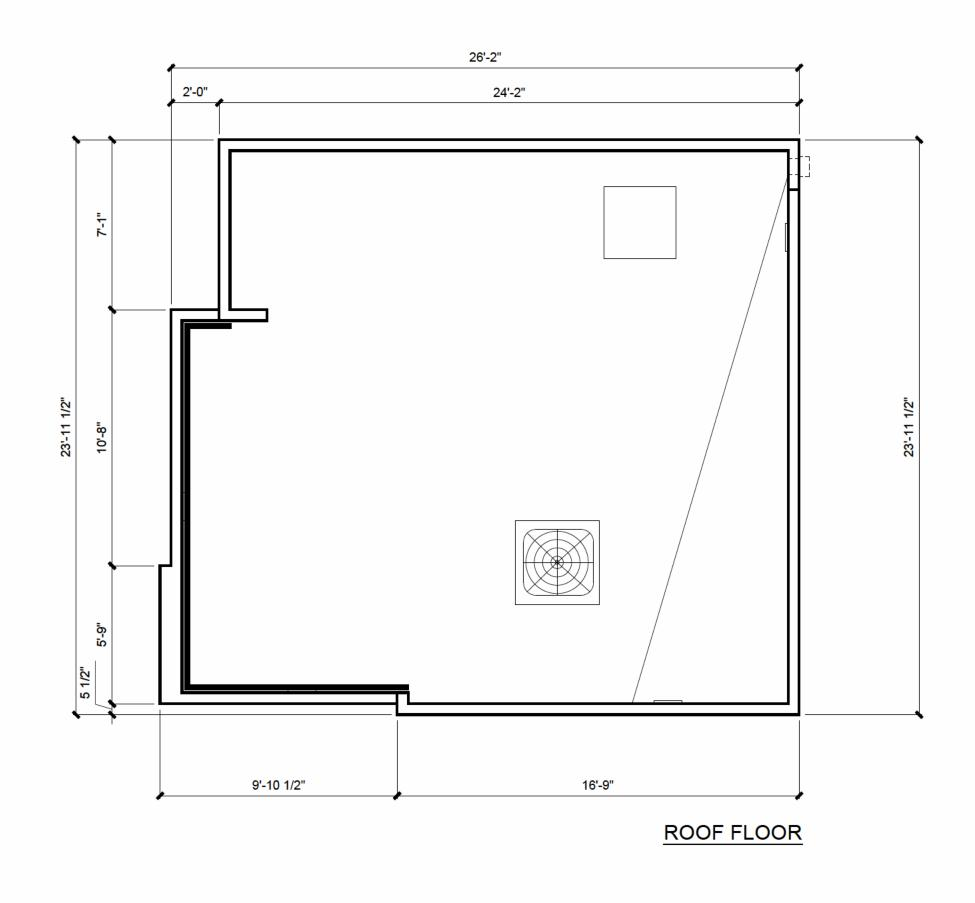
Next Generation Capital

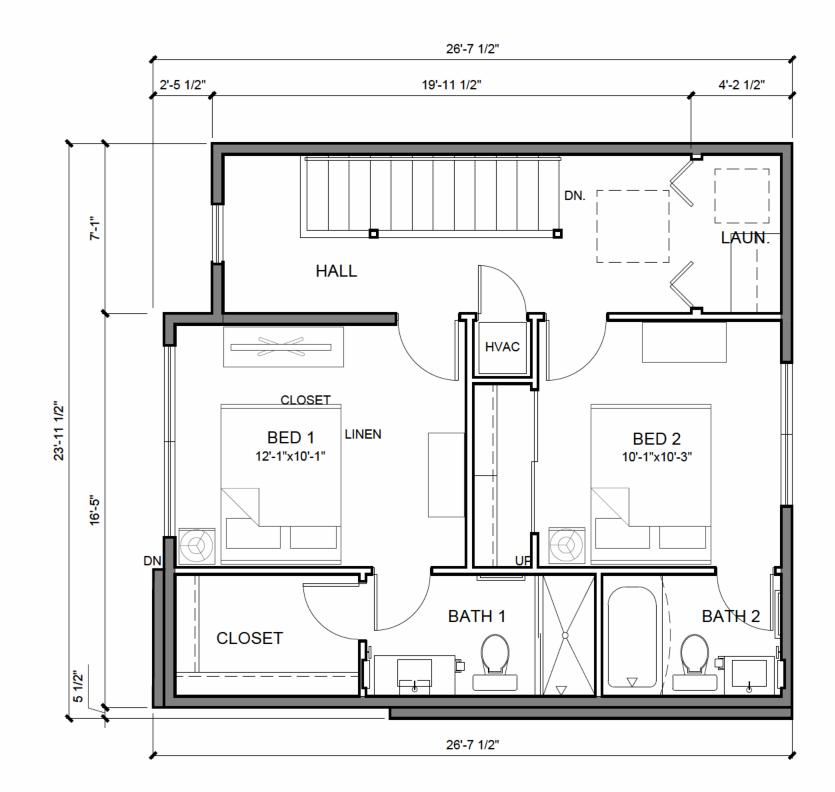
APRIL 08, 2019 Kuchman a

SCALE 1/8" = 1'-0"

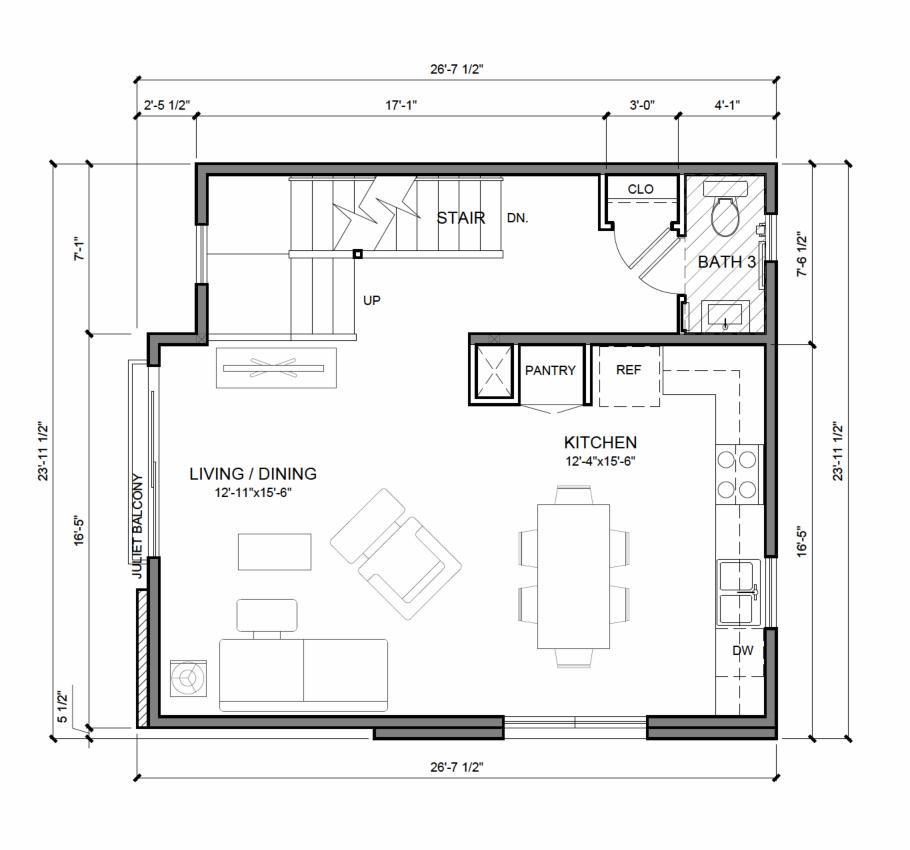


38'-0"

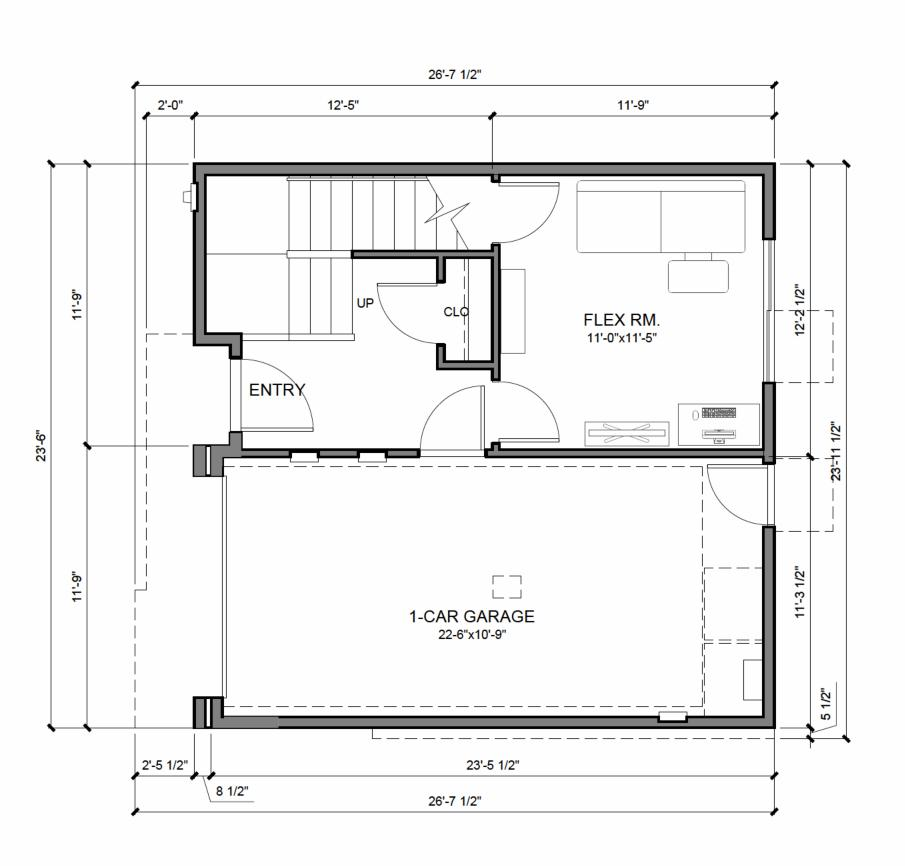




3RD FLOOR



2ND FLOOR



1ST FLOOR

SCALE 1/4" = 1'-0"

UNIT TYPE D - 2 BDR. / 2.5 BATH

1ST FLOOR: 288 SQ. FT.
2ND FLOOR: 601 SQ. FT.
3RD FLOOR: 601 SQ. FT.
ROOF LANDING: 20 SQ.FT.
TOTAL LIVING: 1,510 SQ. FT.
GARAGE: 269 SQ .F.T

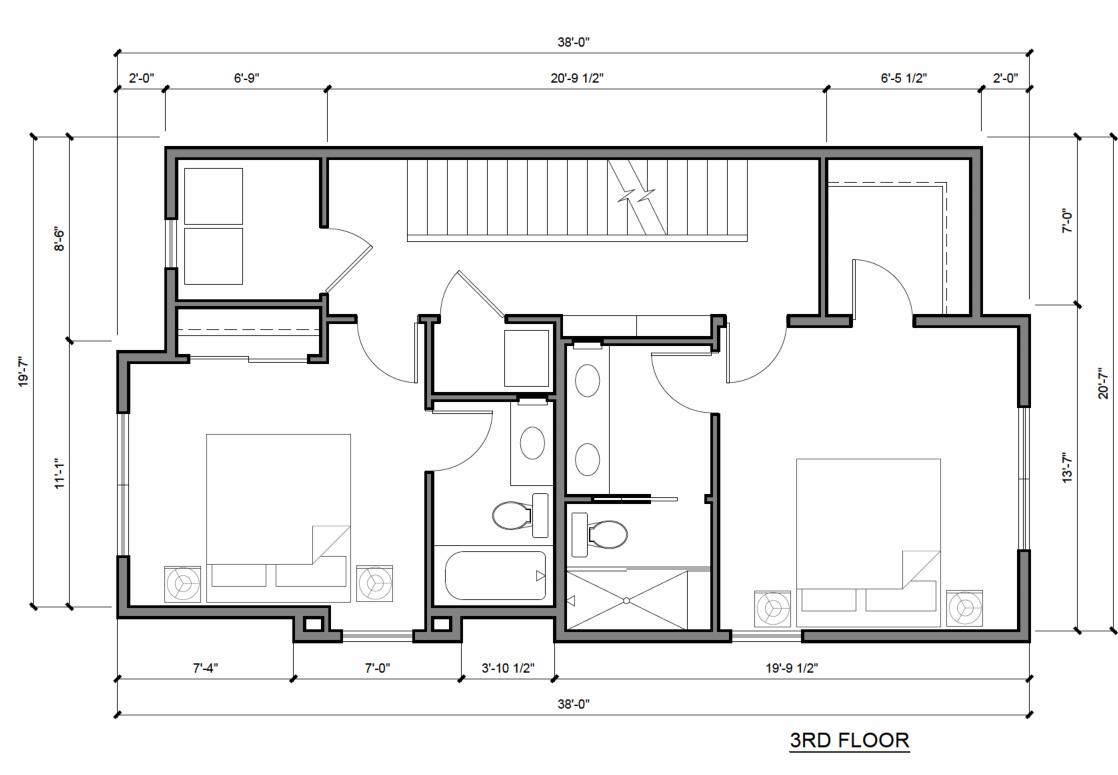
Next Generation Capital

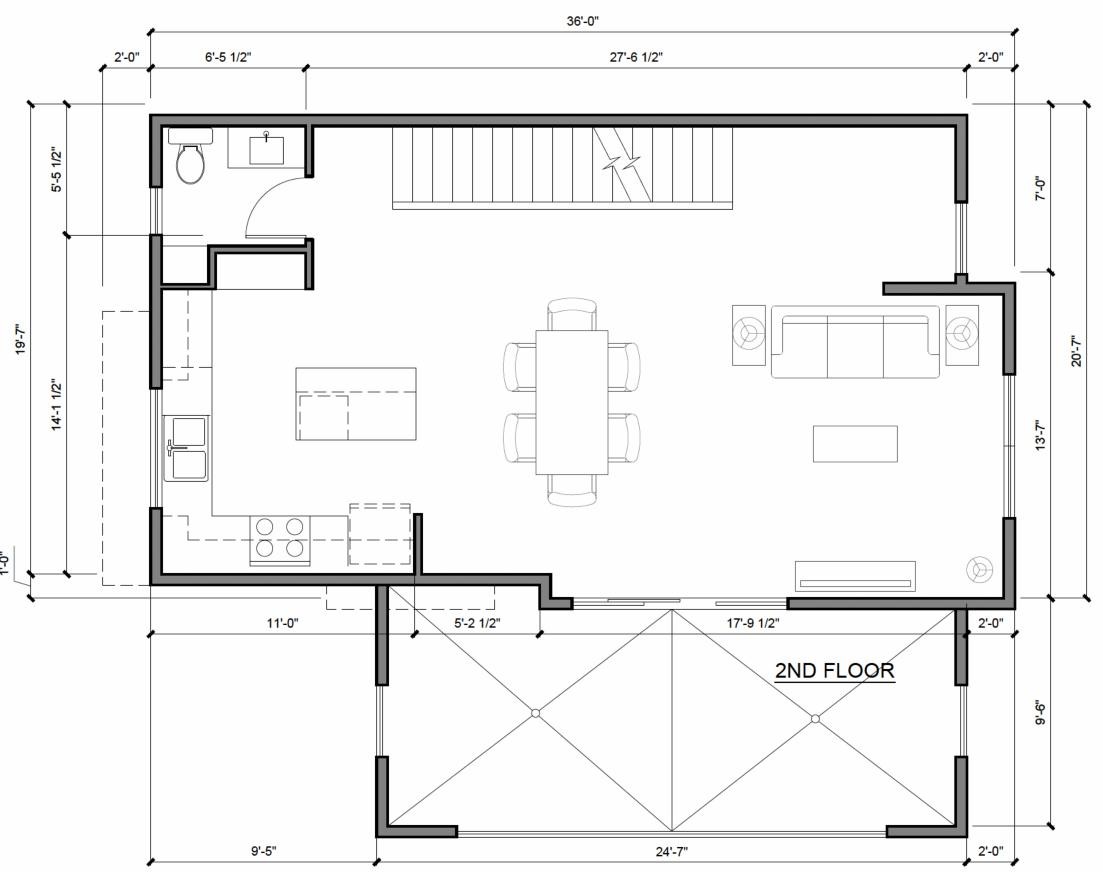
NGC 218 4th Street

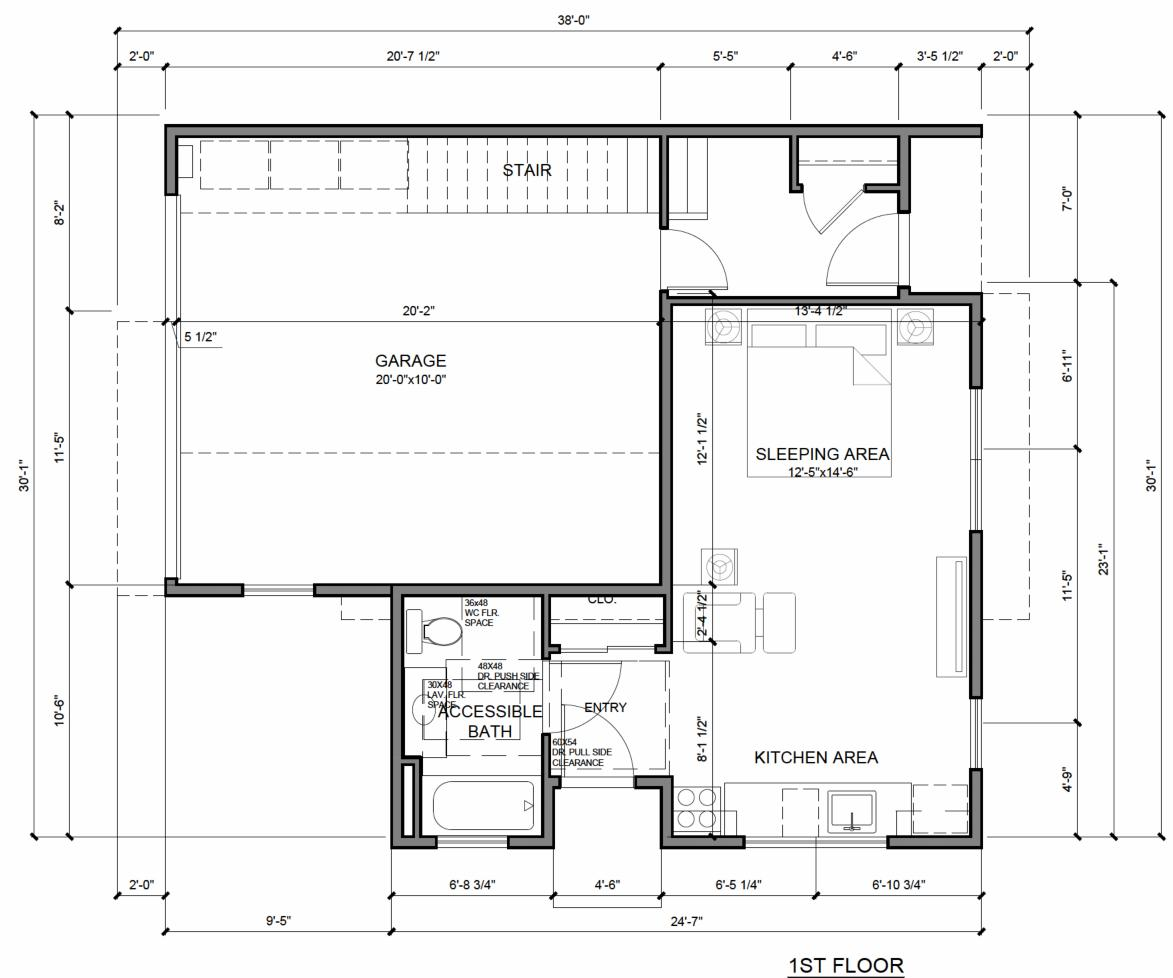
UNIT FLOOR PLANS

SCALE 1/4" = 1'-0" APRIL 08, 2019 kuchman ARCHITECTS PC

West Sacramento, California





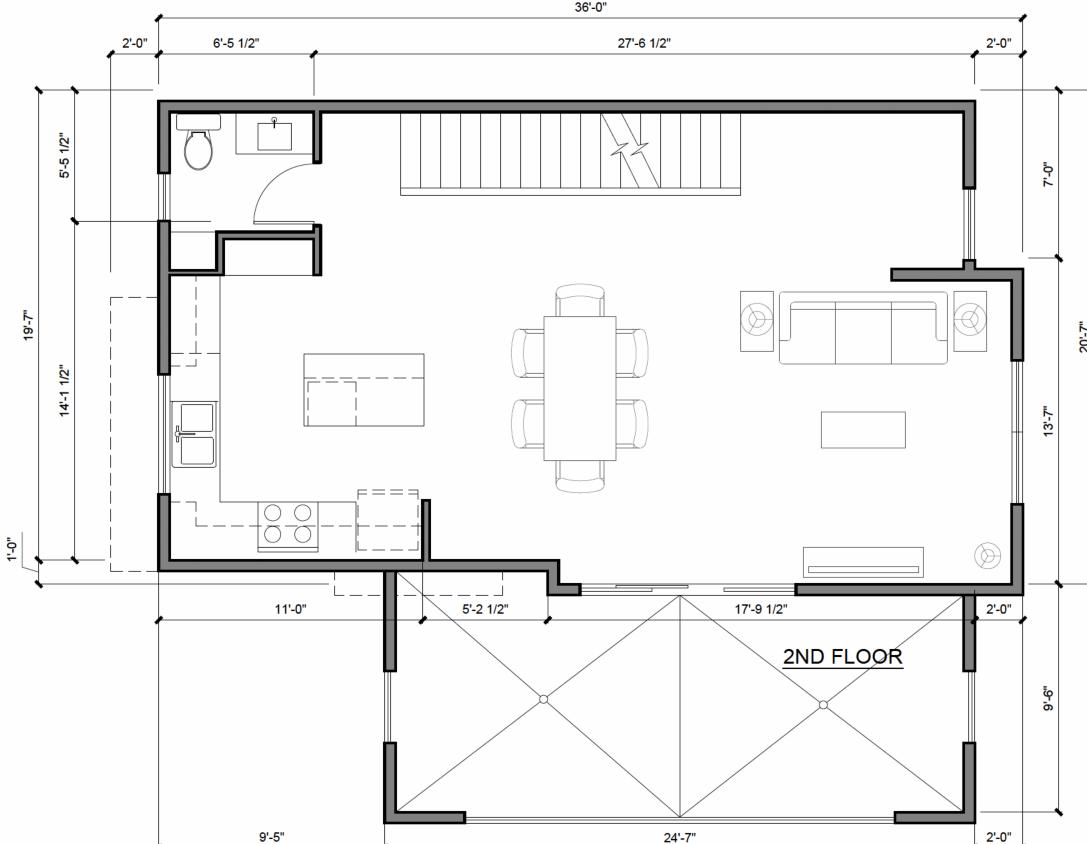


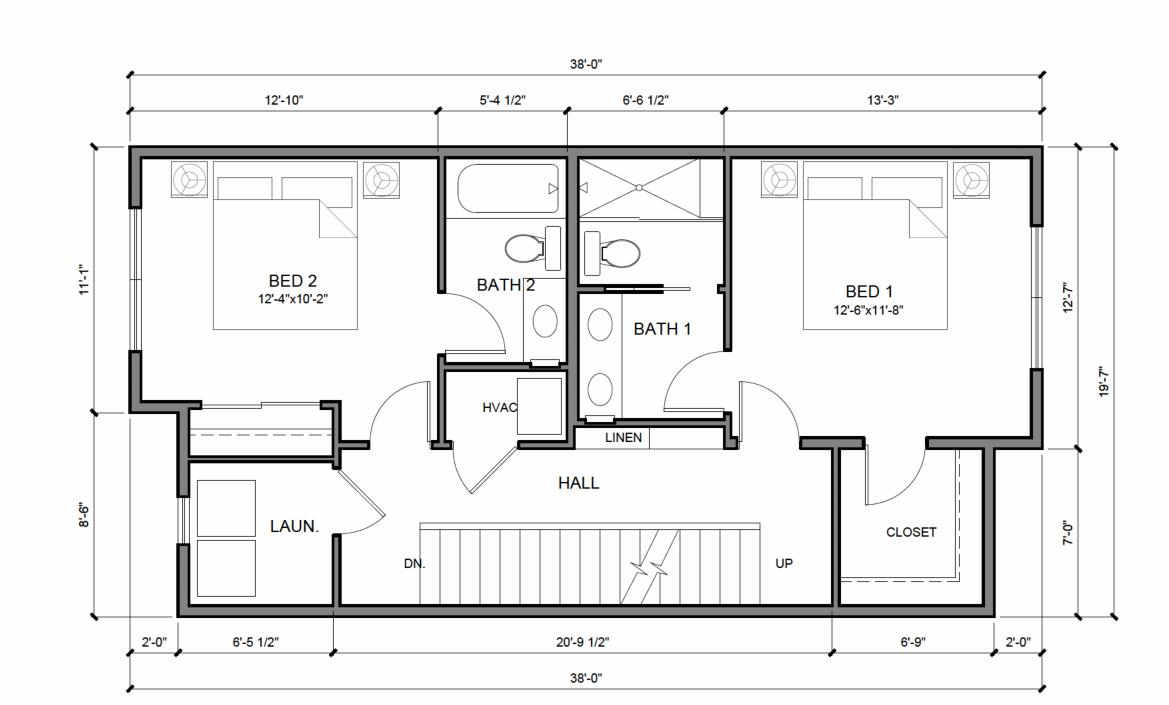
ACCESSIBLE STUDIO UNIT - 1 BDR. / 1 BATH

Next Generation Capital

SCALE 1/4" = 1'-0"

West Sacramento, California

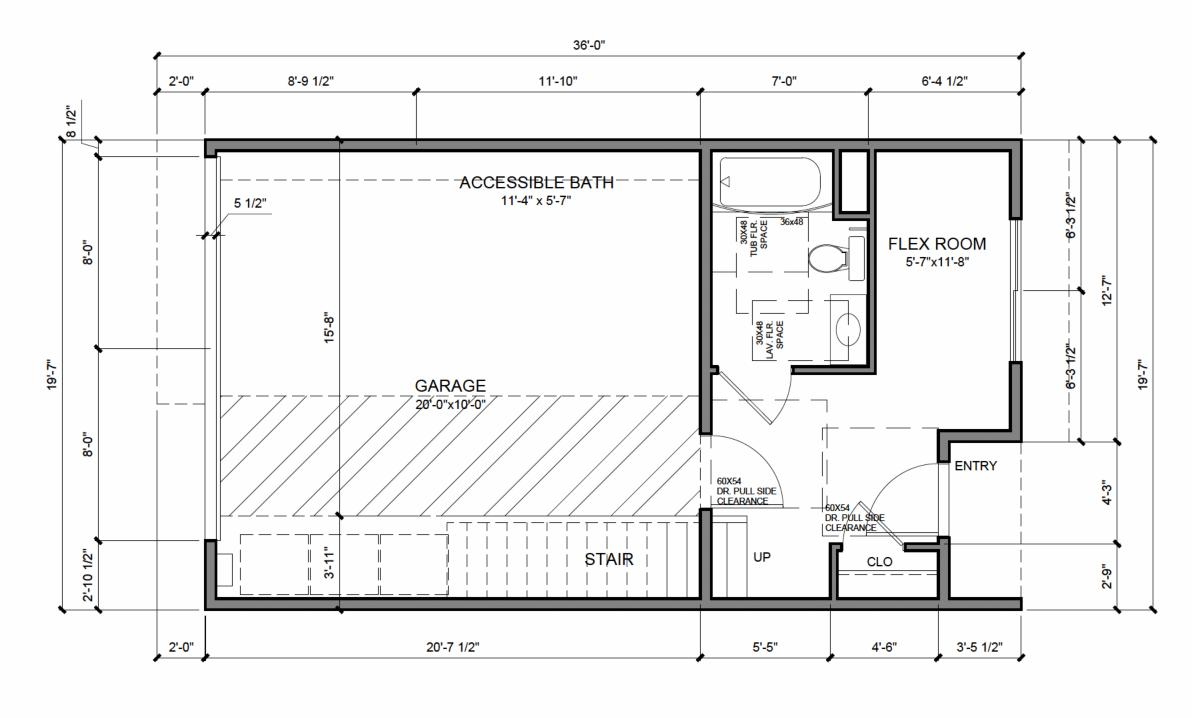




38'-0" 20'-0" 11'-0" KITCHEN 10'-6"x11'-10" 5'-0"x11'-8" SLIDING GLASS
DOORS
AT UNITS WITH
PATIO.
SEE SITE PLAN

2ND FLOOR

3RD FLOOR



1ST FLOOR

ACCESSIBLE UNIT TYPE A/A.1 - 2 BDR. / 2.5 BATH

1ST FLOOR: 241 SQ. FT.
2ND FLOOR: 629 SQ. FT.
3RD FLOOR: 660 SQ. FT.
ROOF LANDING: 20 SQ. FT.
TOTAL LIVING: 1,550 SQ. FT.
GARAGE: 396 SQ. FT.

SCALE 1/4" = 1'-0"

SCALE 1/4" = 1'-0" APRIL 08, 2019

kuchman ARCHITECTS PC


ACCESSIBLE UNIT FLOOR PLANS

EXTERIOR COLOR SCHEDULE





BUILDING 1 - SOUTH ELEVATION (DRIVE AISLE)



BUILDING 1 - EAST ELEVATION (4TH STREET)

SCALE 3/16" = 1'-0"

BUILDING 1 - WEST ELEVATION

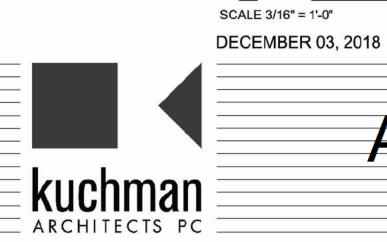
SCALE 3/16" = 1'-0"



NGC 218 4th Street

West Sacramento, California

BUILDING 1 ELEVATIONS



A3.0

EXTERIOR COLOR SCHEDULE





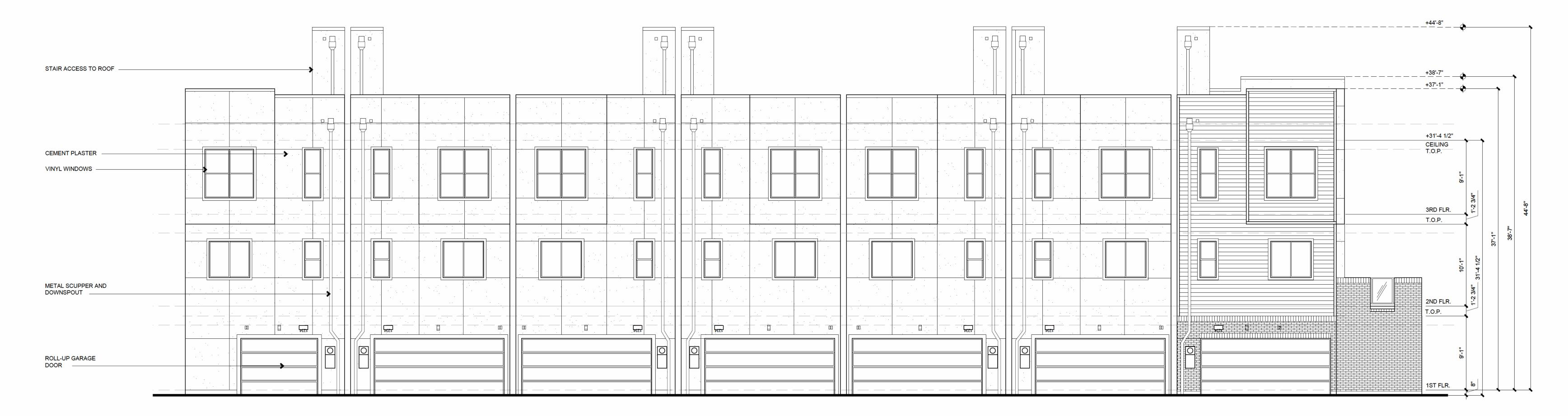
NORTH ELEVATION (ALLEY)

SCALE 3/16" = 1'-0"

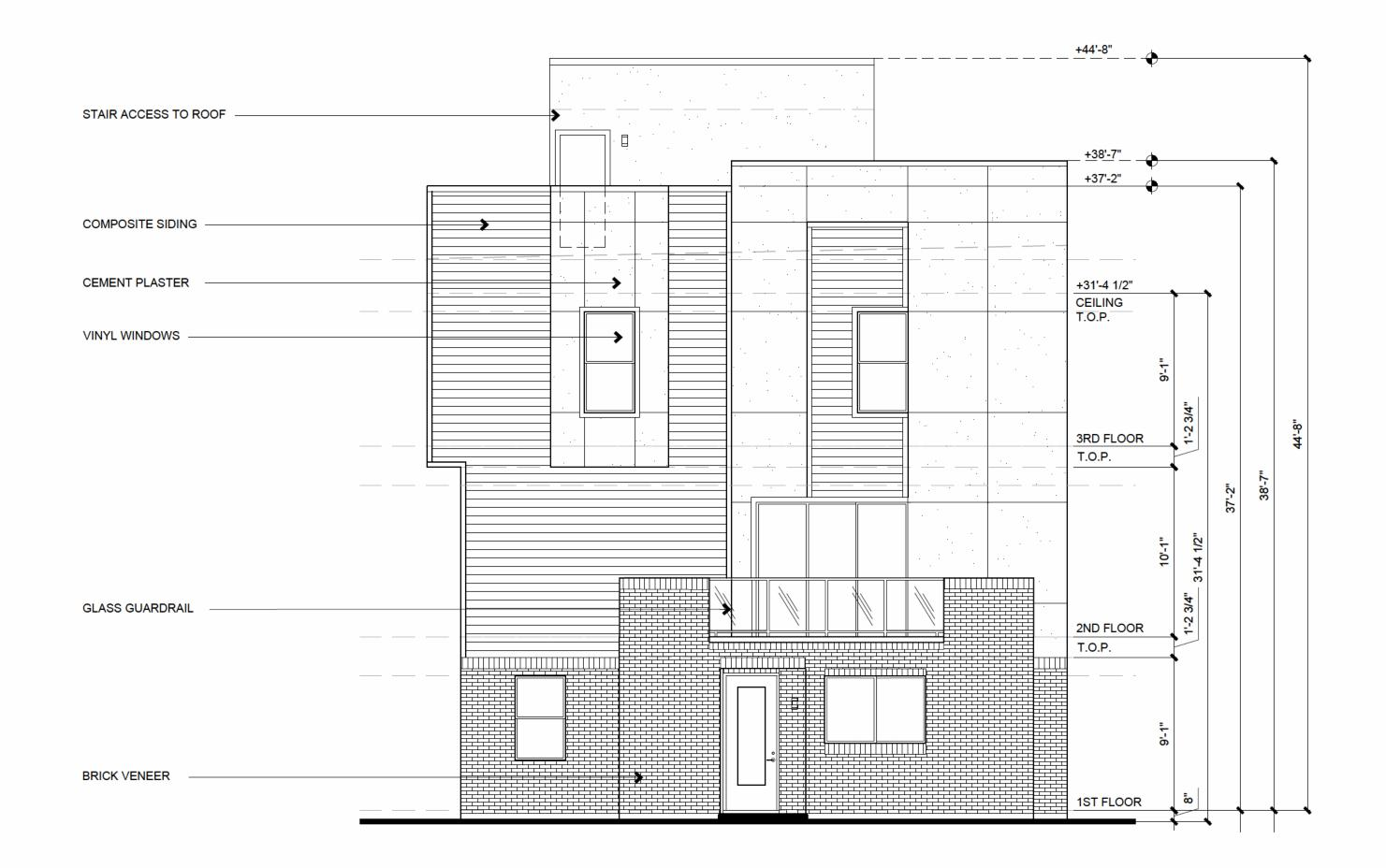


DECEMBER 03, 2018 kuchman a

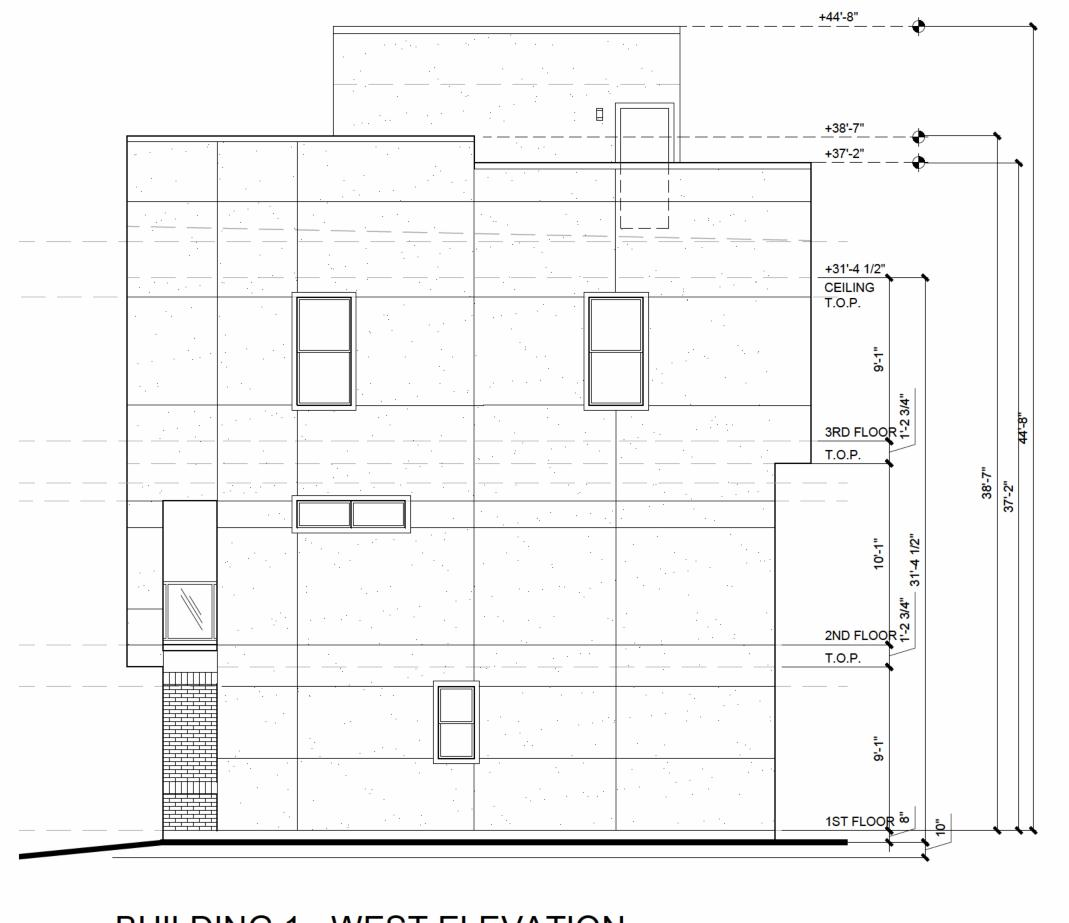
SCALE 3/16" = 1'-0"



BUILDING 1 - SOUTH ELEVATION (DRIVE AISLE)



BUILDING 1 - EAST ELEVATION (4TH STREET)




BUILDING 1 - WEST ELEVATION

Next Generation Capital

NGC 218 4th Street

BUILDING 1 ELEVATIONS



SCALE 3/16" = 1'-0"

A3.2

SCALE 3/16" = 1'-0"



NORTH ELEVATION (ALLEY)

SCALE 3/16" = 1'-0"

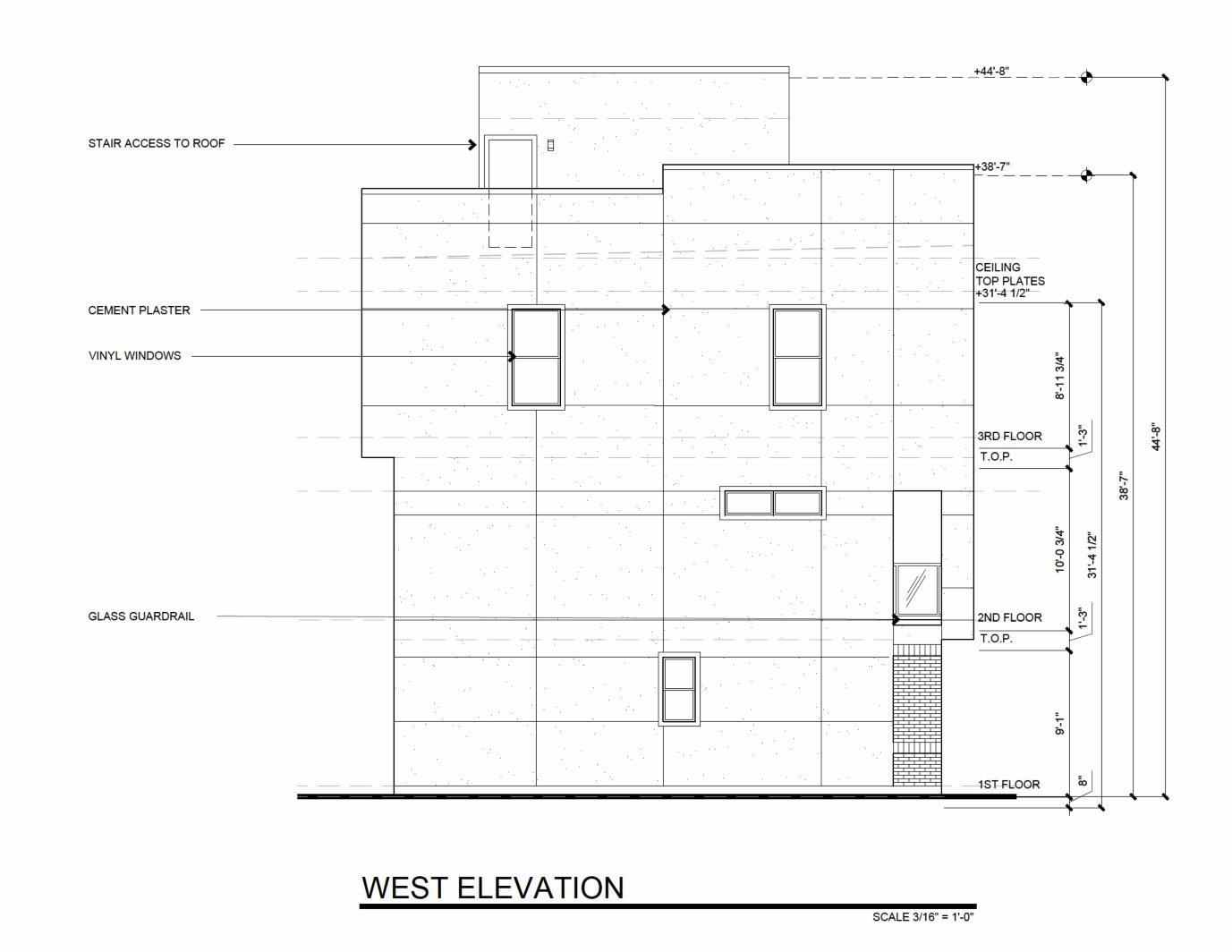
Next Generation Capital

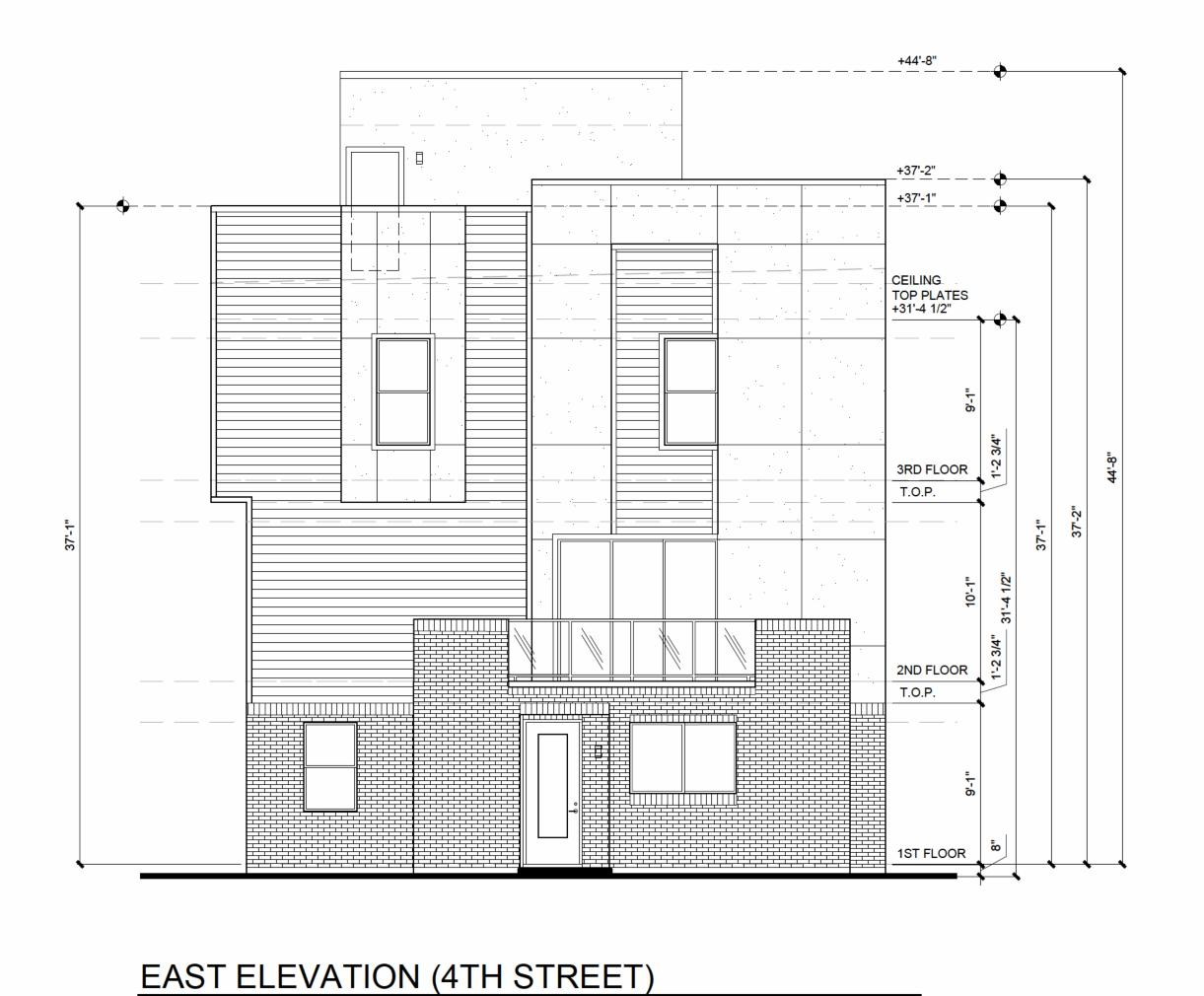
SCALE 3/16" = 1'-0" APRIL 08, 2019 Kuchman ARCHITECTS PC



NORTH ELEVATION (DRIVEWAY)

SCALE 3/16" = 1'-0"





Next Generation Capital

NGC 218 4th Street

SCALE 3/16" = 1'-0"

APRIL 08, 2019 BUILDING 2 ELEVATIONS Kuchman ARCHITECTS PC

SCALE 3/16" = 1'-0"

A3.4

West Sacramento, California



BUILDING 2 - SOUTH ELEVATION (PASEO)

SCALE 3/16" = 1'-0"

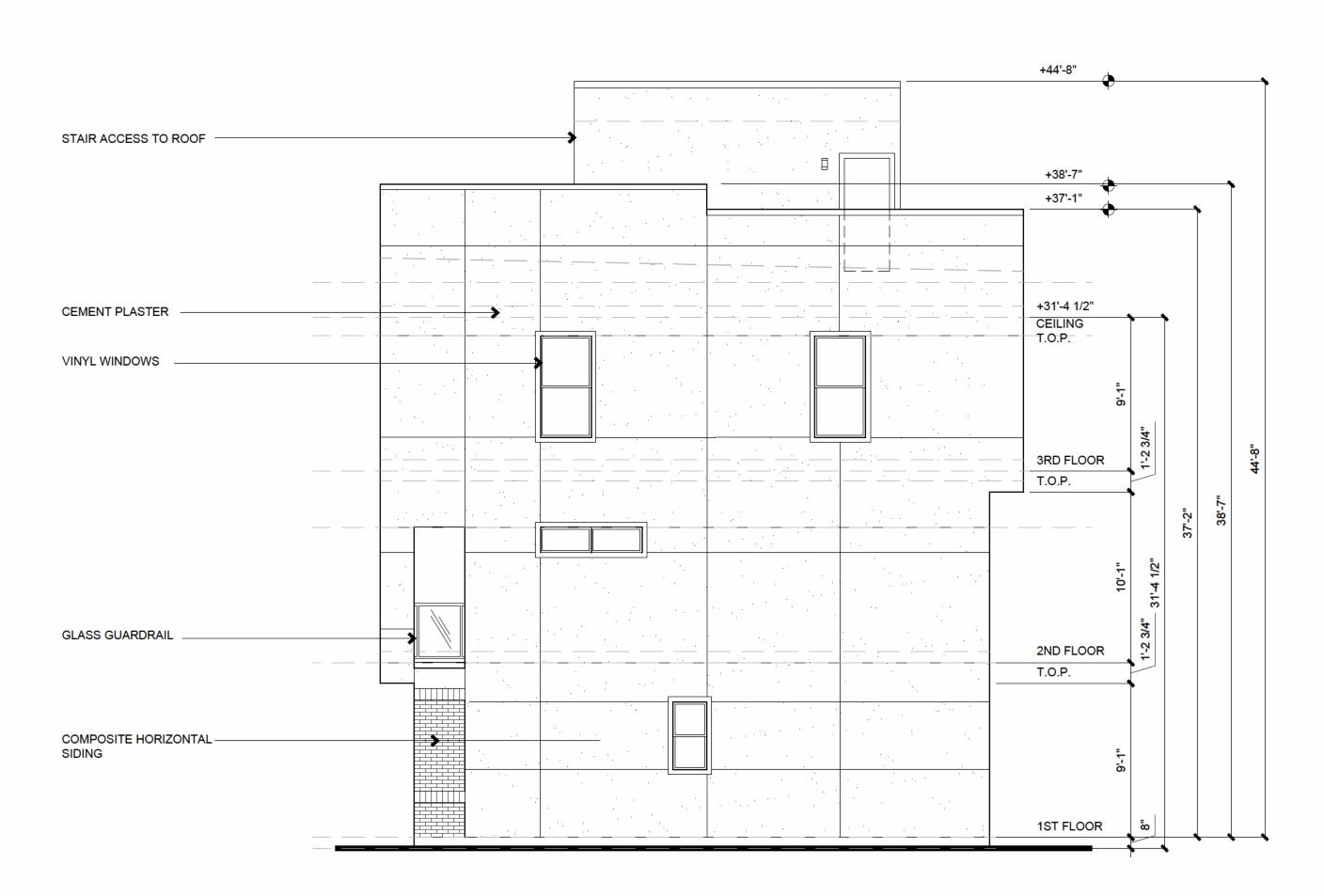
Next Generation Capital

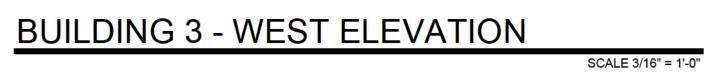
SCALE 3/16" = 1'-0" APRIL 08, 2019 Kuchman ARCHITECTS PC

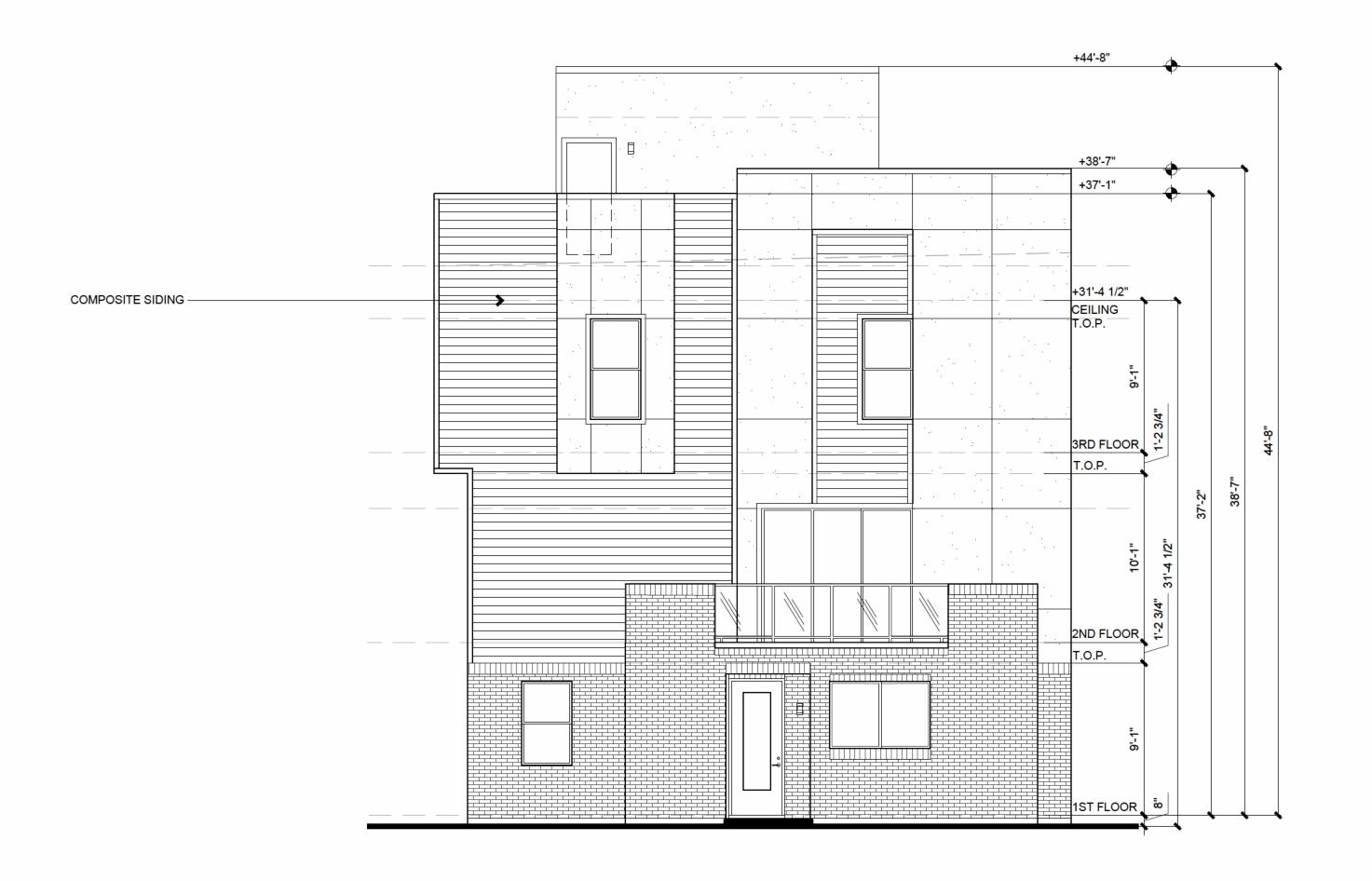
A3.5



BUILDING 3 - NORTH ELEVATION (PASEO)







BUILDING 3 - EAST ELEVATION (4TH STREET)




NGC 218 4th Street

West Sacramento, California

SCALE 3/16" = 1'-0"

BUILDING 3 ELEVATIONS



A3.6



BUILDING 3 - SOUTH ELEVATION (ALLEY)

SCALE 3/16" = 1'-0"

Next Generation Capital

BUILDING 3 ELEVATIONS Kuchman a

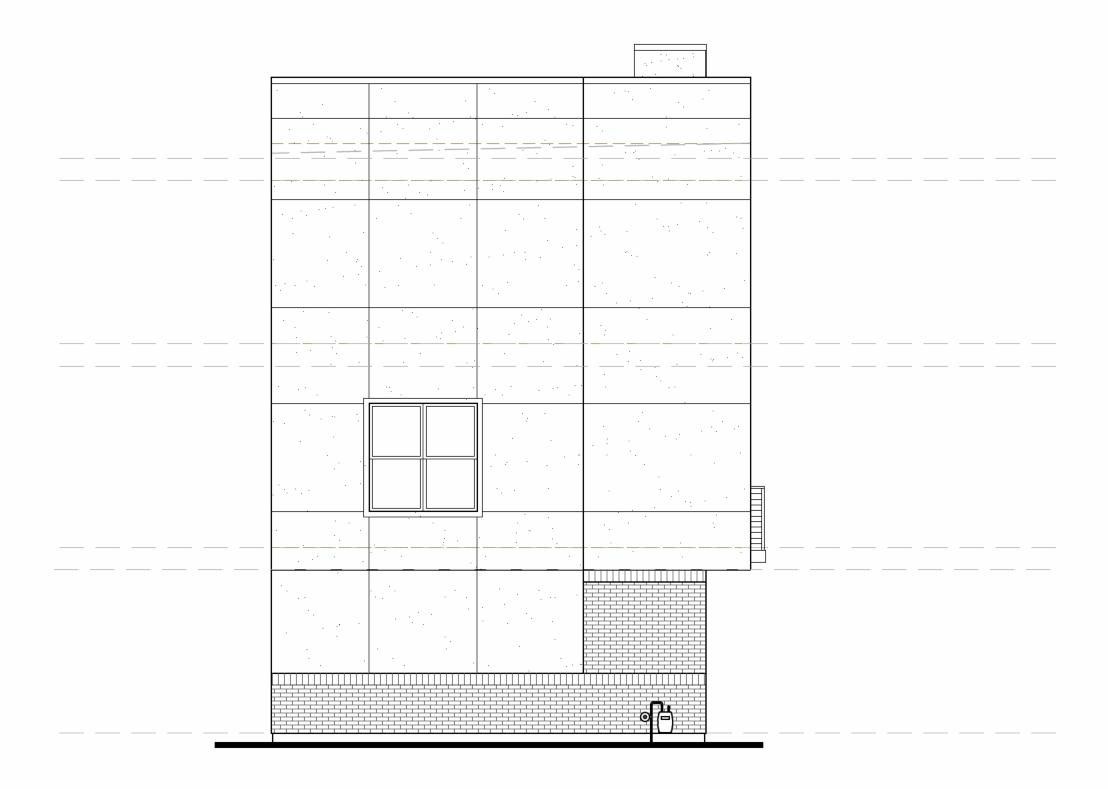
SCALE 3/16" = 1'-0"

APRIL 08, 2019



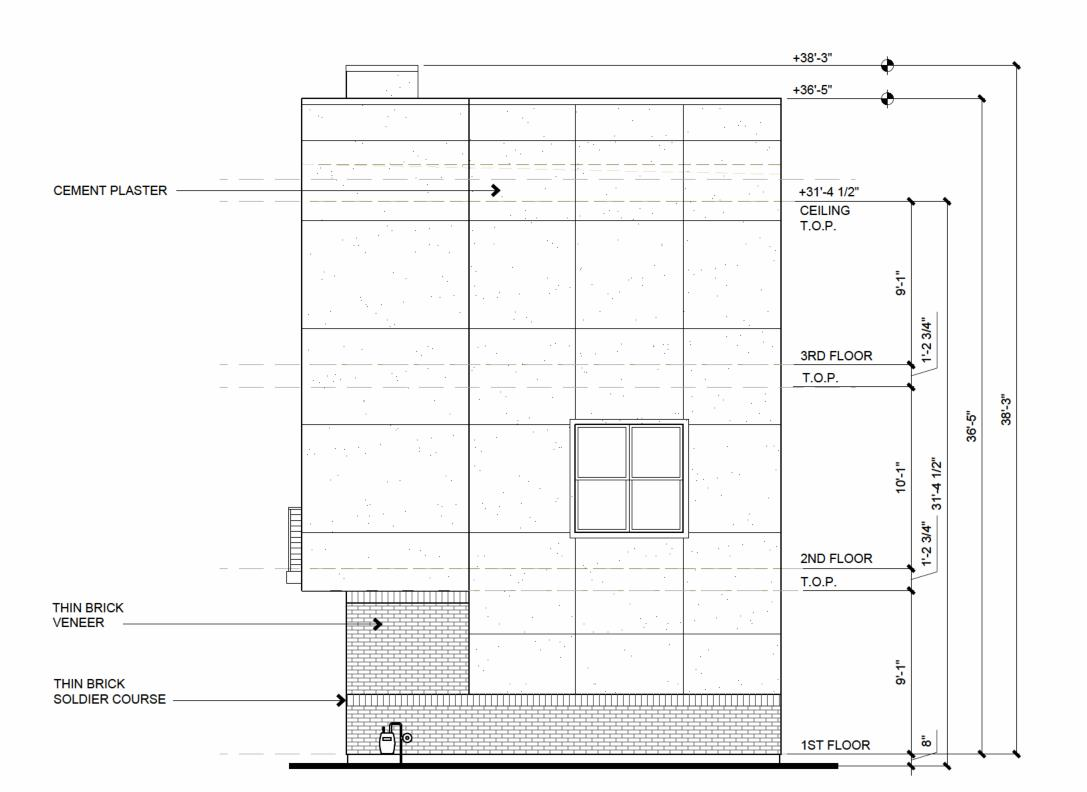
BUILDING 4 (BUILDING 5 SIMILAR) - SOUTH ELEVATION (ALLEY)

SCALE 3/16" = 1'-0"



BUILDING 4 (BUILDING 5 SIMILAR) - WEST ELEVATION

SCALE 3/16" = 1'-0"



BUILDING 4 (BUILDING 5 SIMILAR) - EAST ELEVATION

SCALE 3/16" = 1'-0"



BUILDING 4 (BUILDING 5 SIMILAR) - NORTH ELEVATION (REAR YARD)


SCALE 3/16" = 1'-0"

Next Generation Capital

NGC 218 4th Street

West Sacramento, California

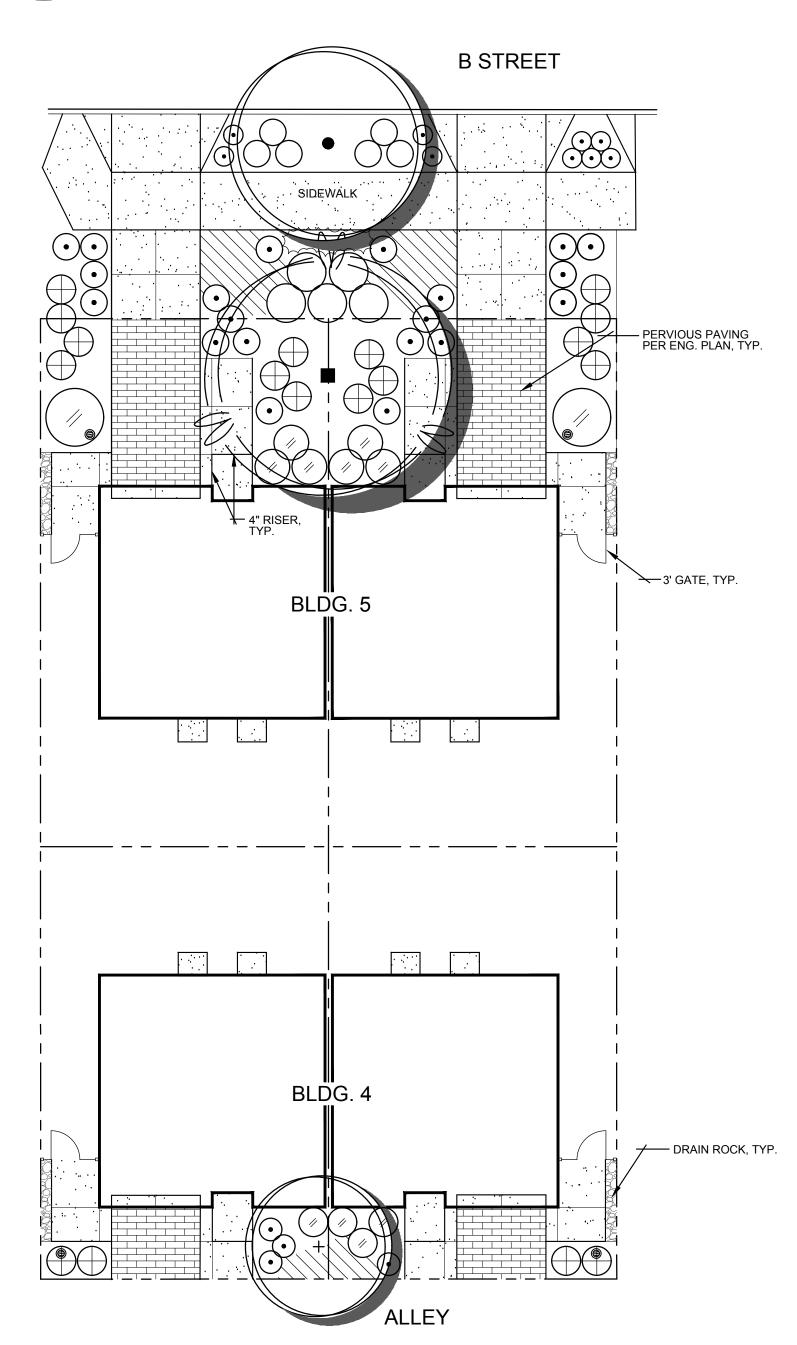
BUILDING 3 ELEVATIONS



A3.8

TREE LEGEND

PLANT SYMBOL	USE DESCRIPTION & BOTANICAL NAME/ COMMON NAME	CONTAINER SIZE	HT/SPR	REMARKS
(Note: All trees symbols	sizes are reduced up to 60%)			
•	STREET TREE CERCIS CANADENSIS EASTERN REDBUD	15 GAL	25'/20'	CITY APPROVED TREE
	COURTYARD TREE PYRUS CALLERYANA 'CHANTICLEER'- C. FLOWERING PEAR	15 GAL	40'/15'	UPRIGHT, NARROW
	BUILDING FOUNDATION/SCREENING T	REE		
	ACER PALMATUM 'BLOODGOOD'- B. JAPANESE MAPLE	15 GAL	18'/18'	RED FOLIAGE
	BUILDING FOUNDATION/SCREENING T	REE		
+	ACER RUBRUM 'BOWHILL'- B. RED MAPLE	15 GAL	15'/15'	NARROW SHAPE
	SITE ACCENT TREE			
	ACER PALMATUM 'SANGO KAKU'- S.K. JAPANESE MAPLE	15 GAL	20'/20'	CORAL BARK
	SITE SHADE TREE ULMUS PROPINQUA 'EMERALD SUNSHINE'- E. S. ELM	15 GAL	35'/25'	UPRIGHT, VASE



GROUND COVER LEGEND

BOTANICAL &

COMMON NAME

FESTUCA GLAUCA 'ELIJAH BLUE-

'MITSUA SUPER YELLOW'-

E.B. FESCUE

M. GAZANIA

SITE ENTRY ACCENT COVER SUCH AS:

CONTAINER

FLATS

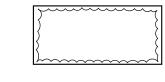
HEIGHT/

SPREAD

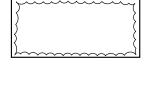
1'/2'

8"/3'- 6"

MEDIUM



SUCH AS:



<u>VINCA MINOR</u> DWARF PERIWINKLE

BOTANICAL & COMMON NAME	CONTAINER SIZE	HEIGHT/ SPREAD	WATER USE
CAREX PANSA CALIFORNIA MEADOW SAGE	LINERS	8"/10"	LOW
FESTUCA CALIFORNICA CALIFORNIA FESCUE	LINERS	18"/18"	LOW

1 GAL.

EVERGREEN FOLIAGE GROUND COVER

1'/3"

LOW

SEE SHEET L2 FOR SHRUB LEGEND AND PLANT PICTURES.

2. SMART CONTROLLERS WITH WATER SAVINGS FEATURES.

3. LOW WATER FLOW WITH DRIP TYPE APPLICATION. 4. ALLOWABLE MAXIMUM WATER USE CALCULATIONS.

CONTROLVALVE/HYDROZONE SYSTEM.

ESTABLISHED PLANT MATERIALS.

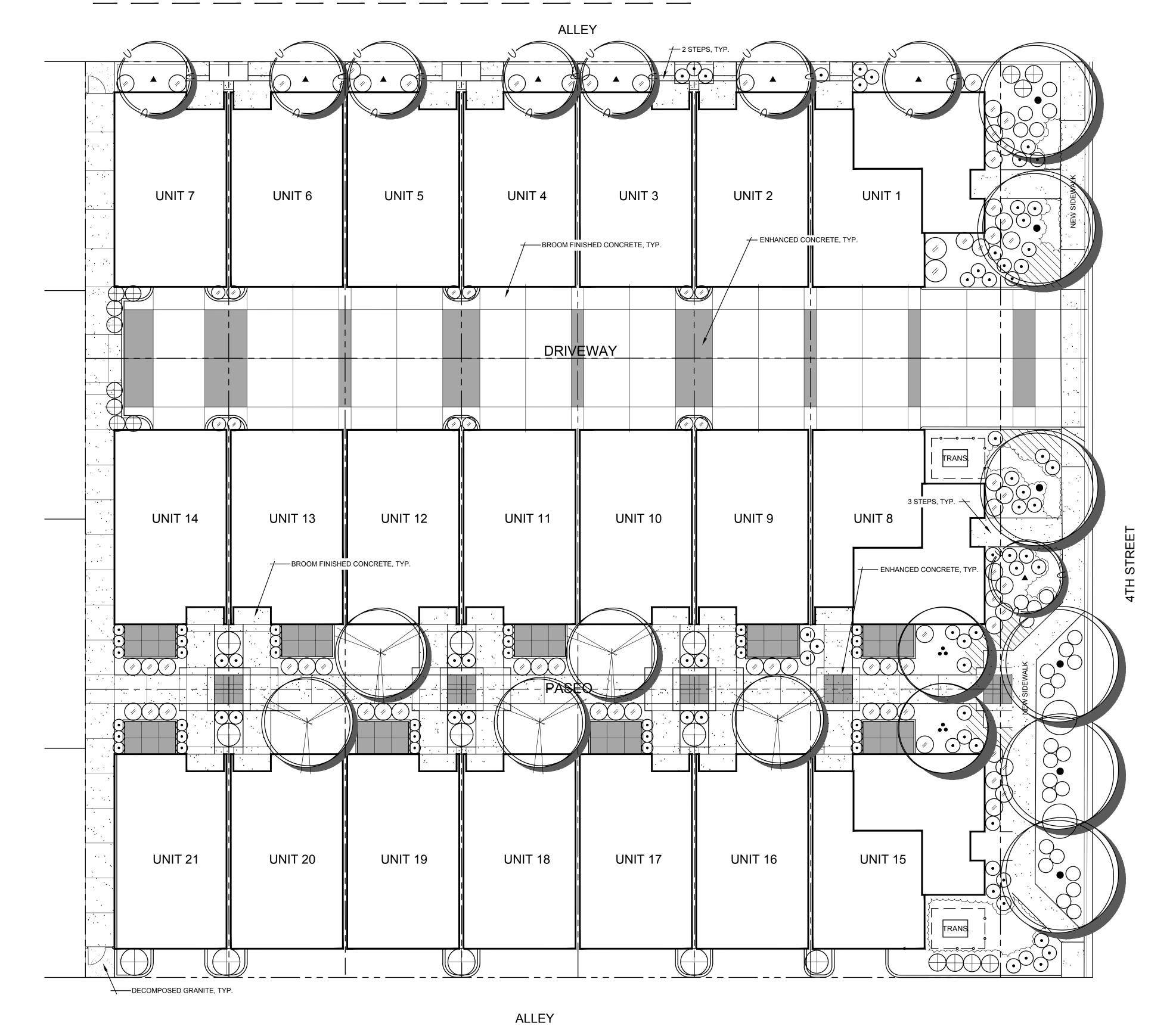
AN AUTOMATED IRRIGATION SYSTEM WILL BE PROVIDED. IT WILL FOLLOW THE CITY LOW WATER USE CONSERVATION GUIDELINES INCLUDING ITEMS SUCH AS:

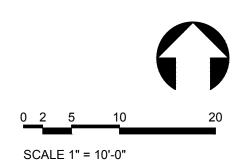
1. GROUPING OF PLANTS WITH SIMILAR WATER USE LEVEL WITHIN THEIR REMOTE

5. WATERING SCHEDULES ARE TO BE PROVIDED FOR BOTH ESTABLISHING AND

IRRIGATION NOTES

MATCHLINE - SEE PLAN ON LEFT FOR 407B STREET





ASSOCIATES Landscape Architects
Urban Design &
Landscape Guidelines 6921 Roseville Rd. C.L.A. 2089 Sacramento (916) 749-7376 CA 95842 Fax (916) 749-7329

OCTOBER 2, 2018



218 4th Street

MATCHLINE - SEE PLAN ON RIGHT FOR 218 4TH STREET





TREES



CHANTICLEER

FLOWERING PEAR



JAPANESE MAPLE








EMERALD SUNSHINE SANGO KAKU JAPANESE MAPLE

BOWHILL RED MAPLE

<u>SHRUBS</u> BUILDING FOUNDATION SHRUBS:

EASTERN REDBUD









SCREENING SHRUBS:







MAKI YEW PINE

JAPANESE BOXWOOD

SITE & BUILDING ENTRY ACCENT SHRUBS:







LOW SHRUB COVER:





VARIEGATED FLAX LILY

PURPLE BUSH LAVENDER

GROUND COVERS SITE ENTRY ACCENT COVER:

















ELIJAH BLUE FESCUE

YELLOW GAZANIA

CALIFORNIA FESCUE

OCTOBER 2, 2018

ASSOCIATES

Landscape Architects
Urban Design &
Landscape Guidelines
Site Planning

6921 Roseville Rd. C.L.A. 2089
Sacramento (916) 749-7376
CA 95842 Fax (916) 749-7329

NGC 218 4th Street



SHRUB LEGEND

USE DESCRIPTION & BOTANICAL NAME/ COMMON NAME

CHONDROPETALUM TECTORUM SMALL CAPE RUSH

DANELLA TASMANICA 'TASRED'-

TASRED FLAX LILY

LOROPETALUM
CHINENSIS
'EMERALD SNOW'E.S. FRINGE FLOWER

JAPANESE BOXWOOD

ILEX X 'RUTHOLL'
'EMERALD COLONNADE'-

E.C. HOLLY

M. YEW PINE

B.L. RED YUCCA

J.S. FLAX

'VARIEGATED'-

PHORMIUM TENAX 'JACK SPRATT'-

LOW SHRUB COVER SUCH AS:

VARIEGATED FLAX LILY

P. HEDGE LAVENDER

NASSELLA TENUISSIMA MEXICAN FEATHER GRASS

SCREENING SHRUBS SUCH AS:

SITE & BUILDING ENTRY ACCENT SHRUBS SUCH AS:

B.B. LILY TURF

BUILDING FOUNDATION SHRUBS SUCH AS:

5 GAL.

1 GAL.

1 GAL.

3'/4'

2'3'

8'/4'

1'- 6"/2' LOW

MEDIUM

LOW

MEDIUM

MEDIUM

MEDIUM

KUCHMAN ARCHITECTS PC

West Sacramento, California